PREFACE

This Complete Solutions Manual contains solutions to all of the exercises in my textbook Applied Finite Mathematics for the Managerial, Life, and Social Sciences, Eleventh Edition. The corresponding Student Solutions Manual contains solutions to the odd-numbered exercises and the even-numbered exercises in the "Before Moving On" quizzes. It also offers problem-solving tips for many sections.

I would like to thank Tao Guo for checking the accuracy of the answers to all odd-numbered exercises in the text and Andy Bulman-Fleming for rendering the art and typesetting this manual. I also wish to thank my development editor Laura Wheel and my editor Rita Lombard of Cengage Learning for their help and support in bringing this supplement to market.

Please submit any errors in the solutions manual or suggestions for improvements to me in care of the publisher: Math Editorial, Cengage Learning, 20 Channel Center Street, Boston, MA, 02210.

Soo T. Tan

CONTENTS

CHAPTER 1	Straight Lines and Linear Functions 1
	1.1 The Cartesian Coordinate System 1
	1.2 Straight Lines 6
	1.3 Linear Functions and Mathematical Models 19
	1.4 Intersection of Straight Lines 26
	1.5 The Method of Least Squares 34
	Chapter 1 Review 42
	Chapter 1 Before Moving On 47
	Chapter 1 Explore & Discuss 48
	Chapter 1 Exploring with Technology 49
CHAPTER 2	Systems of Linear Equations and Matrices 51
	2.1 Systems of Linear Equations: An Introduction 51
	2.2 Systems of Linear Equations: Unique Solutions 58
	2.3 Systems of Linear Equations: Underdetermined and Overdetermined Systems 73
	2.4 Matrices 85
	2.5 Multiplication of Matrices 93
	2.6 The Inverse of a Square Matrix 105
	2.7 Leontief Input-Output Model 119
	Chapter 2 Review 123
	Chapter 2 Before Moving On 133
	Chapter 2 Explore & Discuss 134
CHAPTER 3	Linear Programming: A Geometric Approach 137
	3.1 Graphing Systems of Linear Inequalities in Two Variables 137
	3.2 Linear Programming Problems 146
	3.3 Graphical Solutions of Linear Programming Problems 156
	3.4 Sensitivity Analysis 173
	Chapter 3 Review 183
	Chapter 3 Before Moving On 188
	Chapter 3 Explore & Discuss 190

CHAPTER 4	Linear Programming: An Algebraic Approach 191			
	4.1 The Simplex Method: Standard Maximization Problems 191			
	4.2 The Simplex Method: Standard Minimization Problems 222			
	4.3 The Simplex Method: Nonstandard Problems (Optional) 245			
	Chapter 4 Review 264			
	Chapter 4 Before Moving On 280			
	Chapter 4 Explore & Discuss 282			
CHAPTER 5	Mathematics of Finance 285			
	5.1 Compound Interest 285			
	5.2 Annuities 292			
	5.3 Amortization and Sinking Funds 297			
	5.4 Arithmetic and Geometric Progressions 308			
	Chapter 5 Review 312			
	Chapter 5 Before Moving On 315			
	Chapter 5 Explore & Discuss 316			
	Chapter 5 Exploring with Technology 317			
CHAPTER 6	Sets and Counting 321			
	6.1 Sets and Set Operations 321			
	6.2 The Number of Elements in a Finite Set 327			
	6.3 The Multiplication Principle 334			
	6.4 Permutations and Combinations 337			
	Chapter 6 Review 344			
	Chapter 6 Before Moving On 348			
	Chapter 6 Explore & Discuss 349			
CHAPTER 7	Probability 351			
	7.1 Experiments, Sample Spaces, and Events 351			
	7.2 Definition of Probability 354			
	7.3 Rules of Probability 358			
	7.4 Use of Counting Techniques in Probability 365			

Conditional Probability and Independent Events 369

7.5

	Chapter 7 Review 387
	Chapter 7 Before Moving On 393
	Chapter 7 Explore & Discuss 394
CHAPTER 8	Probability Distributions and Statistics 397
	8.1 Distributions of Random Variables 397
	8.2 Expected Value 402
	8.3 Variance and Standard Deviation 407
	8.4 The Binomial Distribution 414
	8.5 The Normal Distribution 421
	8.6 Applications of the Normal Distribution 423
	Chapter 8 Review 427
	Chapter 8 Before Moving On 431
	Chapter 8 Explore & Discuss 432
CHAPTER 9	Markov Chains and the Theory of Games 435
	9.1 Markov Chains 435
	9.2 Regular Markov Chains 439
	9.3 Absorbing Markov Chains 445
	9.4 Game Theory and Strictly Determined Games 453
	9.5 Games with Mixed Strategies 460
	Chapter 9 Review 465
	Chapter 9 Before Moving On 471
	Chapter 9 Explore & Discuss 473
APPENDIX A	Introduction to Logic 475
	A.1 Propositions and Connectives 475
	A.2 Truth Tables 476
	A.3 The Conditional and the Biconditional Connectives 478
	A.4 Laws of Logic 482
	A.5 Arguments 486
	A.6 Applications of Logic to Switching Networks 492
APPENDIX C	Review of Logarithms 494
	-

7.6 Bayes' Theorem 378

STRAIGHT LINES AND LINEAR FUNCTIONS

1.1 The Cartesian Coordinate System

Concept Questions

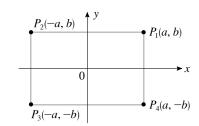
page 6

1. a. a < 0 and b > 0

b. a < 0 and b < 0

c. a > 0 and b < 0

2. a.



b. $d(P_1(a,b),(0,0)) = \sqrt{(0-a)^2 + (0-b)^2} = \sqrt{a^2 + b^2}$ b. $d(P_1(a,b), (0,0)) = \sqrt{(0-a)^2 + (0-b)^2} = \sqrt{a^2 + b^2},$ $d(P_2(-a,b), (0,0)) = \sqrt{[0-(-a)]^2 + (0-b)^2} = \sqrt{a^2 + b^2},$ $d(P_3(-a,-b), (0,0)) = \sqrt{[0-(-a)]^2 + [0-(-b)]^2} = \sqrt{a^2 + b^2},$ and $d(P_4(a,-b), (0,0)) = \sqrt{(0-a)^2 + [0-(-b)]^2} = \sqrt{a^2 + b^2},$ so the points $P_1(a,b), P_2(-a,b), P_3(-a,-b), \text{ and } P_4(a,-b)$ are all the same distance from the origin.

Exercises

page 7

1. The coordinates of A are (3, 3) and it is located in Quadrant I.

2. The coordinates of B are (-5, 2) and it is located in Quadrant II.

3. The coordinates of C are (2, -2) and it is located in Quadrant IV.

4. The coordinates of D are (-2, 5) and it is located in Quadrant II.

5. The coordinates of E are (-4, -6) and it is located in Quadrant III.

6. The coordinates of F are (8, -2) and it is located in Quadrant IV.

7. A

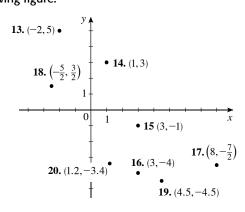
8. (-5,4) **9.** E, F, and G

10. *E*

11. *F*

12. D

For Exercises 13–20, refer to the following figure.

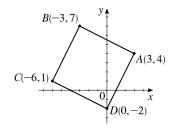


- **21.** Using the distance formula, we find that $\sqrt{(4-1)^2 + (7-3)^2} = \sqrt{3^2 + 4^2} = \sqrt{25} = 5$.
- **22.** Using the distance formula, we find that $\sqrt{(4-1)^2 + (4-0)^2} = \sqrt{3^2 + 4^2} = \sqrt{25} = 5$.
- **23.** Using the distance formula, we find that $\sqrt{[4-(-1)]^2+(9-3)^2}=\sqrt{5^2+6^2}=\sqrt{25+36}=\sqrt{61}$.
- **24.** Using the distance formula, we find that $\sqrt{[10-(-2)]^2+(6-1)^2}=\sqrt{12^2+5^2}=\sqrt{144+25}=\sqrt{169}=13$.
- **25.** The coordinates of the points have the form (x, -6). Because the points are 10 units away from the origin, we have $(x 0)^2 + (-6 0)^2 = 10^2$, $x^2 = 64$, or $x = \pm 8$. Therefore, the required points are (-8, -6) and (8, -6).
- **26.** The coordinates of the points have the form (3, y). Because the points are 5 units away from the origin, we have $(3-0)^2 + (y-0)^2 = 5^2$, $y^2 = 16$, or $y = \pm 4$. Therefore, the required points are (3, 4) and (3, -4).
- **27.** The points are shown in the diagram. To show that the four sides are equal, we compute

$$d(A, B) = \sqrt{(-3-3)^2 + (7-4)^2} = \sqrt{(-6)^2 + 3^2} = \sqrt{45},$$

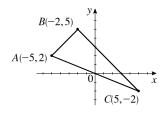
$$d(B, C) = \sqrt{[-6-(-3)]^2 + (1-7)^2} = \sqrt{(-3)^2 + (-6)^2} = \sqrt{45},$$

$$d(C, D) = \sqrt{[0-(-6)]^2 + [(-2)-1]^2} = \sqrt{(6)^2 + (-3)^2} = \sqrt{45},$$
and
$$d(A, D) = \sqrt{(0-3)^2 + (-2-4)^2} = \sqrt{(3)^2 + (-6)^2} = \sqrt{45}.$$



Next, to show that $\triangle ABC$ is a right triangle, we show that it satisfies the Pythagorean Theorem. Thus, $d(A,C) = \sqrt{(-6-3)^2 + (1-4)^2} = \sqrt{(-9)^2 + (-3)^2} = \sqrt{90} = 3\sqrt{10}$ and $[d(A,B)]^2 + [d(B,C)]^2 = 90 = [d(A,C)]^2$. Similarly, $d(B,D) = \sqrt{90} = 3\sqrt{10}$, so $\triangle BAD$ is a right triangle as well. It follows that $\triangle B$ and $\triangle D$ are right angles, and we conclude that $\triangle ADCB$ is a square.

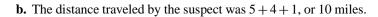
28. The triangle is shown in the figure. To prove that $\triangle ABC$ is a right triangle, we show that $[d(A,C)]^2 = [d(A,B)]^2 + [d(B,C)]^2$ and the result will then follow from the Pythagorean Theorem. Now $[d(A,C)]^2 = (-5-5)^2 + [2-(-2)]^2 = 100 + 16 = 116$. Next, we find



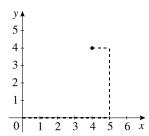
 $[d(A, B)]^2 + [d(B, C)]^2 = [-2 - (-5)]^2 + (5 - 2)^2 + [5 - (-2)]^2 + (-2 - 5)^2 = 9 + 9 + 49 + 49 = 116,$ and the result follows.

- **29.** The equation of the circle with radius 5 and center (2, -3) is given by $(x 2)^2 + [y (-3)]^2 = 5^2$, or $(x 2)^2 + (y + 3)^2 = 25$.
- **30.** The equation of the circle with radius 3 and center (-2, -4) is given by $[x (-2)]^2 + [y (-4)]^2 = 9$, or $(x + 2)^2 + (y + 4)^2 = 9$.
- **31.** The equation of the circle with radius 5 and center (0, 0) is given by $(x 0)^2 + (y 0)^2 = 5^2$, or $x^2 + y^2 = 25$.
- 32. The distance between the center of the circle and the point (2, 3) on the circumference of the circle is given by $d = \sqrt{(3-0)^2 + (2-0)^2} = \sqrt{13}$. Therefore $r = \sqrt{13}$ and the equation of the circle centered at the origin that passes through (2, 3) is $x^2 + y^2 = 13$.

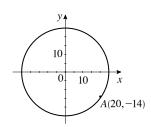
- **33.** The distance between the points (5, 2) and (2, -3) is given by $d = \sqrt{(5-2)^2 + [2-(-3)]^2} = \sqrt{3^2 + 5^2} = \sqrt{34}$. Therefore $r = \sqrt{34}$ and the equation of the circle passing through (5, 2) and (2, -3) is $(x-2)^2 + [y-(-3)]^2 = 34$, or $(x-2)^2 + (y+3)^2 = 34$.
- **34.** The equation of the circle with center (-a, a) and radius 2a is given by $[x (-a)]^2 + (y a)^2 = (2a)^2$, or $(x + a)^2 + (y a)^2 = 4a^2$.
- **35. a.** The coordinates of the suspect's car at its final destination are x = 4 and y = 4.



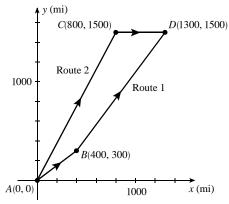
c. The distance between the original and final positions of the suspect's car was $d = \sqrt{(4-0)^2 + (4-0)^2} = \sqrt{32} = 4\sqrt{2}$, or approximately 5.66 miles.



- 36. Referring to the diagram on page 8 of the text, we see that the distance from A to B is given by $d(A, B) = \sqrt{400^2 + 300^2} = \sqrt{250,000} = 500$. The distance from B to C is given by $d(B, C) = \sqrt{(-800 400)^2 + (800 300)^2} = \sqrt{(-1200)^2 + (500)^2} = \sqrt{1,690,000} = 1300$. The distance from C to D is given by $d(C, D) = \sqrt{[-800 (-800)]^2 + (800 0)^2} = \sqrt{0 + 800^2} = 800$. The distance from D to A is given by $d(D, A) = \sqrt{[(-800) 0]^2 + (0 0)} = \sqrt{640,000} = 800$. Therefore, the total distance covered on the tour is d(A, B) + d(B, C) + d(C, D) + d(D, A) = 500 + 1300 + 800 + 800 = 3400, or 3400 miles.
- 37. Suppose that the furniture store is located at the origin O so that your house is located at A (20, -14). Because d (O, A) = $\sqrt{20^2 + (-14)^2} = \sqrt{596} \approx 24.4$, your house is located within a 25-mile radius of the store and you will not incur a delivery charge.



38.



Referring to the diagram, we see that the distance the salesman would cover if he took Route 1 is given by

$$d(A, B) + d(B, D) = \sqrt{400^2 + 300^2} + \sqrt{(1300 - 400)^2 + (1500 - 300)^2}$$

$$= \sqrt{250,000} + \sqrt{2,250,000} = 500 + 1500 = 2000$$

or 2000 miles. On the other hand, the distance he would cover if he took Route 2 is given by

$$d(A, C) + d(C, D) = \sqrt{800^2 + 1500^2} + \sqrt{(1300 - 800)^2} = \sqrt{2,890,000} + \sqrt{250,000}$$

$$= 1700 + 500 = 2200$$

136.400 - 132.000 = 4400, or \$4400.

or 2200 miles. Comparing these results, we see that he should take Route 1.

- **39.** The cost of shipping by freight train is (0.66) (2000) (100) = 132,000, or \$132,000. The cost of shipping by truck is (0.62) (2200) (100) = 136,400, or \$136,400. Comparing these results, we see that the automobiles should be shipped by freight train. The net savings are
- **40.** The length of cable required on land is d(S, Q) = 10,000 x and the length of cable required under water is $d(Q, M) = \sqrt{(x^2 0) + (0 3000)^2} = \sqrt{x^2 + 3000^2}$. The cost of laying cable is thus $3(10,000 x) + 5\sqrt{x^2 + 3000^2}$.

If x = 2500, then the total cost is given by $3(10,000 - 2500) + 5\sqrt{2500^2 + 3000^2} \approx 42,025.62$, or \$42,025.62. If x = 3000, then the total cost is given by $3(10,000 - 3000) + 5\sqrt{3000^2 + 3000^2} \approx 42,213.20$, or \$42,213.20.

41. To determine the VHF requirements, we calculate $d = \sqrt{25^2 + 35^2} = \sqrt{625 + 1225} = \sqrt{1850} \approx 43.01$. Models B, C, and D satisfy this requirement.

To determine the UHF requirements, we calculate $d = \sqrt{20^2 + 32^2} = \sqrt{400 + 1024} = \sqrt{1424} \approx 37.74$. Models C and D satisfy this requirement.

Therefore, Model C allows him to receive both channels at the least cost.

- **42. a.** Let the positions of ships A and B after t hours be A(0, y) and B(x, 0), respectively. Then x = 30t and y = 20t. Therefore, the distance in miles between the two ships is $D = \sqrt{(30t)^2 + (20t)^2} = \sqrt{900t^2 + 400t^2} = 10\sqrt{13}t$.
 - **b.** The required distance is obtained by letting t = 2, giving $D = 10\sqrt{13}$ (2), or approximately 72.11 miles.

5

$$D = \sqrt{(x-0)^2 + (0-y)^2} = \sqrt{x^2 + y^2} = \sqrt{400t^2 + 625\left(t + \frac{1}{2}\right)^2}$$
 (1).

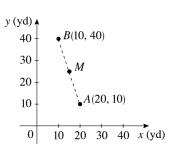
- **b.** The distance between the ships 2 hours after ship A has left port is obtained by letting $t = \frac{3}{2}$ in Equation (1), yielding $D = \sqrt{400\left(\frac{3}{2}\right)^2 + 625\left(\frac{3}{2} + \frac{1}{2}\right)^2} = \sqrt{3400}$, or approximately 58.31 miles.
- **44. a.** The distance in feet is given by $\sqrt{(4000)^2 + x^2} = \sqrt{16,000,000 + x^2}$.
 - **b.** Substituting the value x = 20,000 into the above expression gives $\sqrt{16,000,000 + (20,000)^2} \approx 20,396$, or 20,396 ft.
- **45. a.** Suppose that $P = (x_1, y_1)$ and $Q = (x_2, y_2)$ are endpoints of the line segment and that the point $M = \left(\frac{x_1 + x_2}{2}, \frac{y_1 + y_2}{2}\right)$ is the midpoint of the line segment PQ. The distance

between P and Q is $\sqrt{(x_2-x_1)^2+(y_2-y_1)^2}$. The distance between P and M is

$$\sqrt{\left(\frac{x_1+x_2}{2}-x_1\right)^2+\left(\frac{y_1+y_2}{2}-y_1\right)^2}=\sqrt{\left(\frac{x_2-x_1}{2}\right)^2+\left(\frac{y_2-y_1}{2}\right)^2}=\frac{1}{2}\sqrt{(x_2-x_1)^2+(y_2-y_1)^2},$$

which is one-half the distance from P to Q. Similarly, we obtain the same expression for the distance from M to P.

- **b.** The midpoint is given by $\left(\frac{4-3}{2}, \frac{-5+2}{2}\right)$, or $\left(\frac{1}{2}, -\frac{3}{2}\right)$.
- 46. a.



b. The coordinates of the position of the prize are $x = \frac{20+10}{2}$ and

$$y = \frac{10 + 40}{2}$$
, or $x = 15$ yards and $y = 25$ yards.

c. The distance from the prize to the house is

$$d(M(15, 25), (0, 0)) = \sqrt{(15 - 0)^2 + (25 - 0)^2} = \sqrt{850}$$

 $\approx 29.15 \text{ (yards)}.$

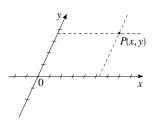
47. False. The distance between $P_1(a, b)$ and $P_3(kc, kd)$ is

$$d = \sqrt{(kc - a)^2 + (kd - b)^2}$$

$$\neq |k| D = |k| \sqrt{(c - a)^2 + (d - b)^2} = \sqrt{k^2 (c - a)^2 + k^2 (d - b)^2} = \sqrt{[k (c - a)]^2 + [k (d - b)]^2}$$

- **48.** True. $kx^2 + ky^2 = a^2$ gives $x^2 + y^2 = \frac{a^2}{k} < a^2$ if k > 1. So the radius of the circle with equation $kx^2 + ky^2 = a^2$ is a circle of radius smaller than a centered at the origin if k > 1. Therefore, it lies inside the circle of radius a with equation $x^2 + y^2 = a^2$.
- **49.** Referring to the figure in the text, we see that the distance between the two points is given by the length of the hypotenuse of the right triangle. That is, $d = \sqrt{(x_2 x_1)^2 + (y_2 y_1)^2}$.

50. a. Let P(x, y) be any point in the plane. Draw a line through P parallel to the y-axis and a line through P parallel to the x-axis (see the figure). The x-coordinate of P is the number corresponding to the point on the x-axis at which the line through P crosses the x-axis. Similarly, y is the number that corresponds to the point on the y-axis at which the line parallel to the x-axis crosses the y-axis. To show the converse, reverse the process.



b. You can use the Pythagorean Theorem in the Cartesian coordinate system. This greatly simplifies the computations.

1.2 **Straight Lines**

Concept Questions

- **1.** The slope is $m = \frac{y_2 y_1}{x_2 x_1}$, where $P(x_1, y_1)$ and $P(x_2, y_2)$ are any two distinct points on the nonvertical line. The slope of a vertical line is undefined.

- **2. a.** $y y_1 = m(x x_1)$ **b.** y = mx + b **c.** ax + by + c = 0, where *a* and *b* are not both zero.
- **3. a.** $m_1 = m_2$

- **b.** $m_2 = -\frac{1}{m_1}$
- **4. a.** Solving the equation for y gives By = -Ax C, so $y = -\frac{A}{B}x \frac{C}{B}$. The slope of L is the coefficient of x, $-\frac{A}{B}$.
 - **b.** If B=0, then the equation reduces to Ax+C=0. Solving this equation for x, we obtain $x=-\frac{C}{A}$. This is an equation of a vertical line, and we conclude that the slope of L is undefined.

Exercises page 19

- **1.** Referring to the figure shown in the text, we see that $m = \frac{2-0}{0-(-4)} = \frac{1}{2}$.
- **2.** Referring to the figure shown in the text, we see that $m = \frac{4-0}{0-2} = -2$.
- **3.** This is a vertical line, and hence its slope is undefined.
- **4.** This is a horizontal line, and hence its slope is 0.

5.
$$m = \frac{y_2 - y_1}{x_2 - x_1} = \frac{8 - 3}{5 - 4} = 5.$$

6.
$$m = \frac{y_2 - y_1}{x_2 - x_1} = \frac{8 - 5}{3 - 4} = \frac{3}{-1} = -3.$$

7.
$$m = \frac{y_2 - y_1}{x_2 - x_1} = \frac{8 - 3}{4 - (-2)} = \frac{5}{6}$$
.

8.
$$m = \frac{y_2 - y_1}{x_2 - x_1} = \frac{-4 - (-2)}{4 - (-2)} = \frac{-2}{6} = -\frac{1}{3}$$
.

9.
$$m = \frac{y_2 - y_1}{x_2 - x_1} = \frac{d - b}{c - a}$$
, provided $a \neq c$.

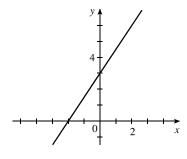
10.
$$m = \frac{y_2 - y_1}{x_2 - x_1} = \frac{-b - (b - 1)}{a + 1 - (-a + 1)} = -\frac{-b - b + 1}{a + 1 + a - 1} = \frac{1 - 2b}{2a}$$
.

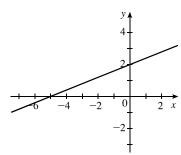
- 11. Because the equation is already in slope-intercept form, we read off the slope m = 4.
 - **a.** If x increases by 1 unit, then y increases by 4 units.
 - **b.** If x decreases by 2 units, then y decreases by 4(-2) = -8 units.
- 12. Rewrite the given equation in slope-intercept form: 2x + 3y = 4, 3y = 4 2x, and so $y = \frac{4}{3} \frac{2}{3}x$.
 - **a.** Because $m = -\frac{2}{3}$, we conclude that the slope is negative.
 - **b.** Because the slope is negative, y decreases as x increases.
 - **c.** If x decreases by 2 units, then y increases by $\left(-\frac{2}{3}\right)(-2) = \frac{4}{3}$ units.
- **13.** (e) **14.** (c) **15.** (a) **16.** (d) **17.** (f) **18.** (b)
- **19.** The slope of the line through *A* and *B* is $\frac{-10 (-2)}{-3 1} = \frac{-8}{-4} = 2$. The slope of the line through *C* and *D* is $\frac{1 5}{-1 1} = \frac{-4}{-2} = 2$. Because the slopes of these two lines are equal, the lines are parallel.
- **20.** The slope of the line through *A* and *B* is $\frac{-2-3}{2-2}$. Because this slope is undefined, we see that the line is vertical. The slope of the line through *C* and *D* is $\frac{5-4}{-2-(-2)}$. Because this slope is undefined, we see that this line is also vertical. Therefore, the lines are parallel.
- **21.** The slope of the line through the point (1, a) and (4, -2) is $m_1 = \frac{-2 a}{4 1}$ and the slope of the line through (2, 8) and (-7, a + 4) is $m_2 = \frac{a + 4 8}{-7 2}$. Because these two lines are parallel, m_1 is equal to m_2 . Therefore, $\frac{-2 a}{3} = \frac{a 4}{-9}, -9(-2 a) = 3(a 4), 18 + 9a = 3a 12, \text{ and } 6a = -30, \text{ so } a = -5.$
- 22. The slope of the line through the point (a, 1) and (5, 8) is $m_1 = \frac{8-1}{5-a}$ and the slope of the line through (4, 9) and (a+2, 1) is $m_2 = \frac{1-9}{a+2-4}$. Because these two lines are parallel, m_1 is equal to m_2 . Therefore, $\frac{7}{5-a} = \frac{-8}{a-2}$, 7(a-2) = -8(5-a), 7a-14 = -40 + 8a, and a = 26.
- 23. We use the point-slope form of an equation of a line with the point (3, -4) and slope m = 2. Thus $y y_1 = m(x x_1)$ becomes y (-4) = 2(x 3). Simplifying, we have y + 4 = 2x 6, or y = 2x 10.
- **24.** We use the point-slope form of an equation of a line with the point (2, 4) and slope m = -1. Thus $y y_1 = m(x x_1)$, giving y 4 = -1(x 2), y 4 = -x + 2, and finally y = -x + 6.
- **25.** Because the slope m = 0, we know that the line is a horizontal line of the form y = b. Because the line passes through (-3, 2), we see that b = 2, and an equation of the line is y = 2.
- **26.** We use the point-slope form of an equation of a line with the point (1, 2) and slope $m = -\frac{1}{2}$. Thus $y y_1 = m(x x_1)$ gives $y 2 = -\frac{1}{2}(x 1)$, 2y 4 = -x + 1, 2y = -x + 5, and $y = -\frac{1}{2}x + \frac{5}{2}$.

- 27. We first compute the slope of the line joining the points (2, 4) and (3, 7) to be $m = \frac{7-4}{3-2} = 3$. Using the point-slope form of an equation of a line with the point (2, 4) and slope m = 3, we find y 4 = 3 (x 2), or y = 3x 2.
- **28.** We first compute the slope of the line joining the points (2, 1) and (2, 5) to be $m = \frac{5-1}{2-2}$. Because this slope is undefined, we see that the line must be a vertical line of the form x = a. Because it passes through (2, 5), we see that x = 2 is the equation of the line.
- **29.** We first compute the slope of the line joining the points (1, 2) and (-3, -2) to be $m = \frac{-2 2}{-3 1} = \frac{-4}{-4} = 1$. Using the point-slope form of an equation of a line with the point (1, 2) and slope m = 1, we find y 2 = x 1, or y = x + 1.
- **30.** We first compute the slope of the line joining the points (-1, -2) and (3, -4) to be $m = \frac{-4 (-2)}{3 (-1)} = \frac{-2}{4} = -\frac{1}{2}$. Using the point-slope form of an equation of a line with the point (-1, -2) and slope $m = -\frac{1}{2}$, we find $y (-2) = -\frac{1}{2}[x (-1)], y + 2 = -\frac{1}{2}(x + 1)$, and finally $y = -\frac{1}{2}x \frac{5}{2}$.
- **31.** The slope of the line through *A* and *B* is $\frac{2-5}{4-(-2)} = -\frac{3}{6} = -\frac{1}{2}$. The slope of the line through *C* and *D* is $\frac{6-(-2)}{3-(-1)} = \frac{8}{4} = 2$. Because the slopes of these two lines are the negative reciprocals of each other, the lines are perpendicular.
- 32. The slope of the line through A and B is $\frac{-2-0}{1-2} = \frac{-2}{-1} = 2$. The slope of the line through C and D is $\frac{4-2}{-8-4} = \frac{2}{-12} = -\frac{1}{6}$. Because the slopes of these two lines are not the negative reciprocals of each other, the lines are not perpendicular.
- **33.** We use the slope-intercept form of an equation of a line: y = mx + b. Because m = 3 and b = 4, the equation is y = 3x + 4.
- **34.** We use the slope-intercept form of an equation of a line: y = mx + b. Because m = -2 and b = -1, the equation is y = -2x 1.
- **35.** We use the slope-intercept form of an equation of a line: y = mx + b. Because m = 0 and b = 5, the equation is y = 5.
- **36.** We use the slope-intercept form of an equation of a line: y = mx + b. Because $m = -\frac{1}{2}$, and $b = \frac{3}{4}$, the equation is $y = -\frac{1}{2}x + \frac{3}{4}$.
- **37.** We first write the given equation in the slope-intercept form: x 2y = 0, so -2y = -x, or $y = \frac{1}{2}x$. From this equation, we see that $m = \frac{1}{2}$ and b = 0.
- **38.** We write the equation in slope-intercept form: y 2 = 0, so y = 2. From this equation, we see that m = 0 and b = 2.

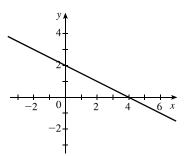
- **39.** We write the equation in slope-intercept form: 2x 3y 9 = 0, -3y = -2x + 9, and $y = \frac{2}{3}x 3$. From this equation, we see that $m = \frac{2}{3}$ and b = -3.
- **40.** We write the equation in slope-intercept form: 3x 4y + 8 = 0, -4y = -3x 8, and $y = \frac{3}{4}x + 2$. From this equation, we see that $m = \frac{3}{4}$ and b = 2.
- **41.** We write the equation in slope-intercept form: 2x + 4y = 14, 4y = -2x + 14, and $y = -\frac{2}{4}x + \frac{14}{4} = -\frac{1}{2}x + \frac{7}{2}$. From this equation, we see that $m = -\frac{1}{2}$ and $b = \frac{7}{2}$.
- **42.** We write the equation in the slope-intercept form: 5x + 8y 24 = 0, 8y = -5x + 24, and $y = -\frac{5}{8}x + 3$. From this equation, we conclude that $m = -\frac{5}{8}$ and b = 3.
- **43.** An equation of a horizontal line is of the form y = b. In this case b = -3, so y = -3 is an equation of the line.
- **44.** An equation of a vertical line is of the form x = a. In this case a = 0, so x = 0 is an equation of the line.
- **45.** We first write the equation 2x 4y 8 = 0 in slope-intercept form: 2x 4y 8 = 0, 4y = 2x 8, $y = \frac{1}{2}x 2$. Now the required line is parallel to this line, and hence has the same slope. Using the point-slope form of an equation of a line with $m = \frac{1}{2}$ and the point (-2, 2), we have $y 2 = \frac{1}{2}[x (-2)]$ or $y = \frac{1}{2}x + 3$.
- **46.** The slope of the line passing through (-2, -3) and (2, 5) is $m = \frac{5 (-3)}{2 (-2)} = \frac{8}{4} = 2$. Thus, the required equation is y 3 = 2[x (-1)], y = 2x + 2 + 3, or y = 2x + 5.
- **47.** We first write the equation 3x + 4y 22 = 0 in slope-intercept form: 3x + 4y 22 = 0, so 4y = -3x + 22 and $y = -\frac{3}{4}x + \frac{11}{2}$ Now the required line is perpendicular to this line, and hence has slope $\frac{4}{3}$ (the negative reciprocal of $-\frac{3}{4}$). Using the point-slope form of an equation of a line with $m = \frac{4}{3}$ and the point (2, 4), we have $y 4 = \frac{4}{3}(x 2)$, or $y = \frac{4}{3}x + \frac{4}{3}$.
- **48.** The slope of the line passing through (-2, -1) and (4, 3) is given by $m = \frac{3 (-1)}{4 (-2)} = \frac{3 + 1}{4 + 2} = \frac{4}{6} = \frac{2}{3}$, so the slope of the required line is $m = -\frac{3}{2}$ and its equation is $y (-2) = -\frac{3}{2}(x 1)$, $y = -\frac{3}{2}x + \frac{3}{2} 2$, or $y = -\frac{3}{2}x \frac{1}{2}$.
- **49.** The midpoint of the line segment joining P_1 (-2, -4) and P_2 (3, 6) is $M\left(\frac{-2+3}{2}, \frac{-4+6}{2}\right)$ or $M\left(\frac{1}{2}, 1\right)$. Using the point-slope form of the equation of a line with m = -2, we have $y 1 = -2\left(x \frac{1}{2}\right)$ or y = -2x + 2.
- **50.** The midpoint of the line segment joining P_1 (-1, -3) and P_2 (3, 3) is M_1 $\left(\frac{-1+3}{2}, \frac{-3+3}{2}\right)$ or M_1 (1, 0). The midpoint of the line segment joining P_3 (-2, 3) and P_4 (2, -3) is M_2 $\left(\frac{-2+2}{2}, \frac{3-3}{2}\right)$ or M_2 (0, 0). The slope of the required line is $m = \frac{0-0}{1-0} = 0$, so an equation of the line is y 0 = 0 (x 0) or y = 0.
- **51.** A line parallel to the x-axis has slope 0 and is of the form y = b. Because the line is 6 units below the axis, it passes through (0, -6) and its equation is y = -6.

- **52.** Because the required line is parallel to the line joining (2, 4) and (4, 7), it has slope $m = \frac{7-4}{4-2} = \frac{3}{2}$. We also know that the required line passes through the origin (0,0). Using the point-slope form of an equation of a line, we find $y - 0 = \frac{3}{2}(x - 0)$, or $y = \frac{3}{2}x$.
- **53.** We use the point-slope form of an equation of a line to obtain y b = 0 (x a), or y = b.
- **54.** Because the line is parallel to the x-axis, its slope is 0 and its equation has the form y = b. We know that the line passes through (-3, 4), so the required equation is y = 4.
- **55.** Because the required line is parallel to the line joining (-3, 2) and (6, 8), it has slope $m = \frac{8-2}{6-(-3)} = \frac{6}{9} = \frac{2}{3}$. We also know that the required line passes through (-5, -4). Using the point-slope form of an equation of a line, we find $y - (-4) = \frac{2}{3}[x - (-5)]$, $y = \frac{2}{3}x + \frac{10}{3} - 4$, and finally $y = \frac{2}{3}x - \frac{2}{3}$.
- **56.** Because the slope of the line is undefined, it has the form x = a. Furthermore, since the line passes through (a, b), the required equation is x = a.
- 57. Because the point (-3, 5) lies on the line kx + 3y + 9 = 0, it satisfies the equation. Substituting x = -3 and y = 5into the equation gives -3k + 15 + 9 = 0, or k = 8.
- **58.** Because the point (2, -3) lies on the line -2x + ky + 10 = 0, it satisfies the equation. Substituting x = 2 and y = -3 into the equation gives -2(2) + (-3)k + 10 = 0, -4 - 3k + 10 = 0, -3k = -6, and finally k = 2.
- or x = -2, so the x-intercept is -2. Setting x = 0, we have -2y + 6 = 0 or y = 3, so the y-intercept is 3.
- **59.** 3x 2y + 6 = 0. Setting y = 0, we have 3x + 6 = 0 **60.** 2x 5y + 10 = 0. Setting y = 0, we have 2x + 10 = 0or x = -5, so the x-intercept is -5. Setting x = 0, we have -5y + 10 = 0 or y = 2, so the y-intercept is 2.

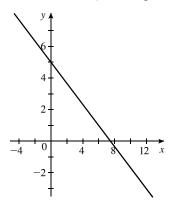




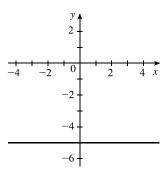
61. x + 2y - 4 = 0. Setting y = 0, we have x - 4 = 0 or **62.** 2x + 3y - 15 = 0. Setting y = 0, we have x = 4, so the x-intercept is 4. Setting x = 0, we have 2y - 4 = 0 or y = 2, so the y-intercept is 2.



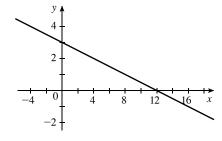
2x - 15 = 0, so the x-intercept is $\frac{15}{2}$. Setting x = 0, we have 3y - 15 = 0, so the y-intercept is 5.



63. y + 5 = 0. Setting y = 0, we have 0 + 5 = 0, which has no solution, so there is no x-intercept. Setting x = 0, we have y + 5 = 0 or y = -5, so the y-intercept is -5.



64. -2x - 8y + 24 = 0. Setting y = 0, we have -2x + 24 = 0 or x = 12, so the x-intercept is 12. Setting x = 0, we have -8y + 24 = 0 or y = 3, so the y-intercept is 3.

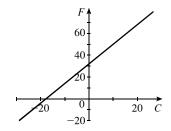


- **65.** Because the line passes through the points (a, 0) and (0, b), its slope is $m = \frac{b-0}{0-a} = -\frac{b}{a}$. Then, using the point-slope form of an equation of a line with the point (a, 0), we have $y - 0 = -\frac{b}{a}(x - a)$ or $y = -\frac{b}{a}x + b$, which may be written in the form $\frac{b}{a}x + y = b$. Multiplying this last equation by $\frac{1}{b}$, we have $\frac{x}{a} + \frac{y}{b} = 1$.
- **66.** Using the equation $\frac{x}{a} + \frac{y}{b} = 1$ with a = 3 and b = 4, we have $\frac{x}{3} + \frac{y}{4} = 1$. Then 4x + 3y = 12, so 3y = 12 4xand thus $y = -\frac{4}{3}x + 4$.
- 67. Using the equation $\frac{x}{a} + \frac{y}{b} = 1$ with a = -2 and b = -4, we have $-\frac{x}{2} \frac{y}{4} = 1$. Then -4x 2y = 8, 2y = -8 - 4x, and finally y = -2x - 4
- **68.** Using the equation $\frac{x}{a} + \frac{y}{b} = 1$ with $a = -\frac{1}{2}$ and $b = \frac{3}{4}$, we have $\frac{x}{-1/2} + \frac{y}{3/4} = 1$, $\frac{3}{4}x \frac{1}{2}y = \left(-\frac{1}{2}\right)\left(\frac{3}{4}\right)$, $\frac{1}{2}y = -\frac{3}{4}x - \frac{3}{8}$, and finally $y = 2\left(\frac{3}{4}x + \frac{3}{8}\right) = \frac{3}{2}x + \frac{3}{4}$.

- **69.** Using the equation $\frac{x}{a} + \frac{y}{b} = 1$ with a = 4 and $b = -\frac{1}{2}$, we have $\frac{x}{4} + \frac{y}{-1/2} = 1$, $-\frac{1}{4}x + 2y = -1$, $2y = \frac{1}{4}x 1$, and so $y = \frac{1}{8}x \frac{1}{2}$.
- **70.** The slope of the line passing through *A* and *B* is $m = \frac{-2-7}{2-(-1)} = -\frac{9}{3} = -3$, and the slope of the line passing through *B* and *C* is $m = \frac{-9-(-2)}{5-2} = -\frac{7}{3}$. Because the slopes are not equal, the points do not lie on the same line.
- **71.** The slope of the line passing through *A* and *B* is $m = \frac{7-1}{1-(-2)} = \frac{6}{3} = 2$, and the slope of the line passing through *B* and *C* is $m = \frac{13-7}{4-1} = \frac{6}{3} = 2$. Because the slopes are equal, the points lie on the same line.
- 72. The slope of the line *L* passing through P_1 (1.2, -9.04) and P_2 (2.3, -5.96) is $m = \frac{-5.96 (-9.04)}{2.3 1.2} = 2.8$, so an equation of *L* is y (-9.04) = 2.8 (x 1.2) or y = 2.8x 12.4.

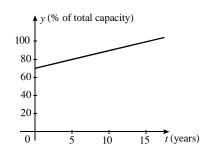
 Substituting x = 4.8 into this equation gives y = 2.8 (4.8) -12.4 = 1.04. This shows that the point P_3 (4.8, 1.04) lies on *L*. Next, substituting x = 7.2 into the equation gives y = 2.8 (7.2) -12.4 = 7.76, which shows that the point P_4 (7.2, 7.76) also lies on *L*. We conclude that John's claim is valid.
- 73. The slope of the line *L* passing through P_1 (1.8, -6.44) and P_2 (2.4, -5.72) is $m = \frac{-5.72 (-6.44)}{2.4 1.8} = 1.2$, so an equation of *L* is y (-6.44) = 1.2 (x 1.8) or y = 1.2x 8.6. Substituting x = 5.0 into this equation gives y = 1.2 (5) -8.6 = -2.6. This shows that the point P_3 (5.0, -2.72) does not lie on *L*, and we conclude that Alison's claim is not valid.





- **b.** The slope is $\frac{9}{5}$. It represents the change in °F per unit change in °C.
- **c.** The *F*-intercept of the line is 32. It corresponds to 0° , so it is the freezing point in ${}^{\circ}F$.

75. a.



- **b.** The slope is 1.9467 and the y-intercept is 70.082.
- **c.** The output is increasing at the rate of 1.9467% per year. The output at the beginning of 1990 was 70.082%.
- **d.** We solve the equation 1.9467t + 70.082 = 100, obtaining $t \approx 15.37$. We conclude that the plants were generating at maximum capacity during April 2005.

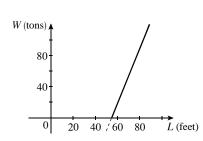
76. a.
$$y = 0.0765x$$

c.
$$0.0765$$
 $(65,000) = 4972.50$, or \$4972.50.

77. a.
$$y = 0.55x$$

b. Solving the equation
$$1100 = 0.55x$$
 for x, we have $x = \frac{1100}{0.55} = 2000$.

78. a. Substituting L=80 into the given equation, we have W=3.51~(80)-192=280.8-192=88.8, or 88.8 British tons.



- **79.** Using the points (0, 0.68) and (10, 0.80), we see that the slope of the required line is $m = \frac{0.80 0.68}{10 0} = \frac{0.12}{10} = 0.012$. Next, using the point-slope form of the equation of a line, we have y 0.68 = 0.012 (t 0) or y = 0.012t + 0.68. Therefore, when t = 14, we have y = 0.012 (14) + 0.68 = 0.848, or 84.8%. That is, in 2004 women's wages were 84.8% of men's wages.
- 80. a, b.

 1.4
 1.2
 1.0
 0.8
 0.6
 0.4
 0.2
 0
 1 2 3 4 5 6 7 8 x (v)
- **c.** The slope of *L* is $m = \frac{0.56 1.30}{5 0} = -0.148$, so an equation of *L* is y 1.3 = -0.148(x 0) or y = -0.148x + 1.3.
- **d.** The number of pay phones in 2012 is estimated to be -0.148 (8) + 1.3, or approximately 116,000.

b.

- 81. a, b.

 y (% change)

 10

 8

 6

 4

 2

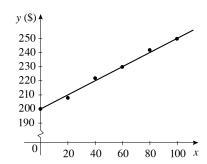
 0

 1 2

 3 4 x (quarter)
- **c.** The slope of *L* is $m = \frac{8.2 1.3}{3 0} = 2.3$, so an equation of *L* is y 1.3 = 2.3 (x 0) or y = 2.3x + 1.3.
- **d.** The change in spending in the first quarter of 2014 is estimated to be 2.3(4) + 1.3, or 10.5%.

- 82. a, b. y (in.) 160 150 140 130 120 110 100 58 60 62 64 66 68 70 72 74 x (lb
- **c.** Using the points (60, 108) and (72, 152), we see that the slope of the required line is $m = \frac{152 108}{72 60} = \frac{44}{12} = \frac{11}{3}$. Therefore, an equation is $y 108 = \frac{11}{3}(x 60)$, $y = \frac{11}{3}x \frac{11}{3}(60) + 108 = \frac{11}{3}x 220 + 108$, or $y = \frac{11}{3}x 112$.
- 58 60 62 64 66 68 70 72 74 x (lb) **d.** Using the equation from part c, we find $y = \frac{11}{3}(65) 112 = 126\frac{1}{3}$, or $126\frac{1}{3}$ pounds.

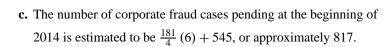


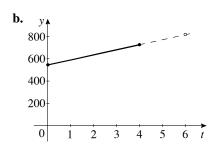


c. Using the points (0, 200) and (100, 250), we see that the slope of the required line is $m = \frac{250 - 200}{100} = \frac{1}{2}$.

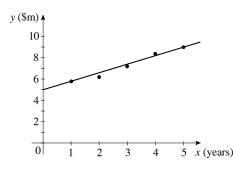
Therefore, an equation is $y - 200 = \frac{1}{2}x$ or $y = \frac{1}{2}x + 200$.

- **d.** The approximate cost for producing 54 units of the commodity is $\frac{1}{2}$ (54) + 200, or \$227.
- **84. a.** The slope of the line *L* passing through *A* (0, 545) and *B* (3, 726) is $m = \frac{726 545}{4 0} = \frac{181}{4}$, so an equation of *L* is $y 545 = \frac{181}{4}(x 0)$ or $y = \frac{181}{4}x + 545$.









- **c.** The slope of *L* is $m = \frac{9.0 5.8}{5 1} = \frac{3.2}{4} = 0.8$. Using the point-slope form of an equation of a line, we have y 5.8 = 0.8(x 1) = 0.8x 0.8, or y = 0.8x + 5.
- **d.** Using the equation from part c with x = 9, we have y = 0.8(9) + 5 = 12.2, or \$12.2 million.
- **86. a.** The slope of the line passing through P_1 (0, 27) and P_2 (1, 29) is $m_1 = \frac{29 27}{1 0} = 2$, which is equal to the slope of the line through P_2 (1, 29) and P_3 (2, 31), which is $m_2 = \frac{31 29}{1 0} = 2$. Thus, the three points lie on the line L.
 - **b.** The percentage is of moviegoers who use social media to chat about movies in 2014 is estimated to be 31 + 2 (2), or 35%.

c. y - 27 = 2(x - 0), so y = 2x + 27. The estimate for 2014 (t = 4) is 2 (4) + 27 = 35, as found in part (b).

- 87. Yes. A straight line with slope zero (m = 0) is a horizontal line, whereas a straight line whose slope does not exist is a vertical line (m cannot be computed).
- **88. a.** We obtain a family of parallel lines with slope m.

b. We obtain a family of straight lines passing through the point (0, b).

89. True. The slope of the line is given by $-\frac{2}{4} = -\frac{1}{2}$.

90. True. If (1, k) lies on the line, then x = 1, y = k must satisfy the equation. Thus 3 + 4k = 12, or $k = \frac{9}{4}$. Conversely, if $k = \frac{9}{4}$, then the point $(1, k) = \left(1, \frac{9}{4}\right)$ satisfies the equation. Thus, $3(1) + 4\left(\frac{9}{4}\right) = 12$, and so the point lies on the line.

91. True. The slope of the line Ax + By + C = 0 is $-\frac{A}{B}$. (Write it in slope-intercept form.) Similarly, the slope of the line ax + by + c = 0 is $-\frac{a}{b}$. They are parallel if and only if $-\frac{A}{B} = -\frac{a}{b}$, that is, if Ab = aB, or Ab - aB = 0.

92. False. Let the slope of L_1 be $m_1 > 0$. Then the slope of L_2 is $m_2 = -\frac{1}{m_1} < 0$.

93. True. The slope of the line $ax + by + c_1 = 0$ is $m_1 = -\frac{a}{b}$. The slope of the line $bx - ay + c_2 = 0$ is $m_2 = \frac{b}{a}$. Because $m_1m_2 = -1$, the straight lines are indeed perpendicular.

94. True. Set y = 0 and we have Ax + C = 0 or x = -C/A, and this is where the line intersects the x-axis.

95. Writing each equation in the slope-intercept form, we have $y = -\frac{a_1}{b_1}x - \frac{c_1}{b_1}$ ($b_1 \neq 0$) and $y = -\frac{a_2}{b_2}x - \frac{c_2}{b_2}$ ($b_2 \neq 0$). Because two lines are parallel if and only if their slopes are equal, we see that the lines are parallel if and only if $-\frac{a_1}{b_1} = -\frac{a_2}{b_2}$, or $a_1b_2 - b_1a_2 = 0$.

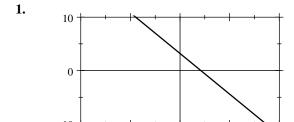
96. The slope of L_1 is $m_1 = \frac{b-0}{1-0} = b$. The slope of L_2 is $m_2 = \frac{c-0}{1-0} = c$. Applying the Pythagorean theorem to $\triangle OAC$ and $\triangle OCB$ gives $(OA)^2 = 1^2 + b^2$ and $(OB)^2 = 1^2 + c^2$. Adding these equations and applying the Pythagorean theorem to $\triangle OBA$ gives $(AB)^2 = (OA)^2 + (OB)^2 = 1^2 + b^2 + 1^2 + c^2 = 2 + b^2 + c^2$. Also, $(AB)^2 = (b-c)^2$, so $(b-c)^2 = 2 + b^2 + c^2$, $b^2 - 2bc + c^2 = 2 + b^2 + c^2$, and -2bc = 2, 1 = -bc. Finally, $m_1m_2 = b \cdot c = bc = -1$, as was to be shown.

Technology Exercises

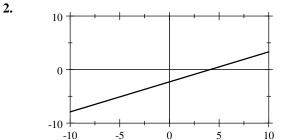
-10

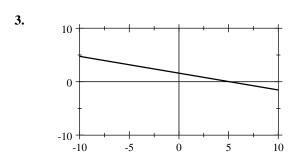
page 28

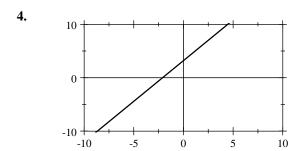
Graphing Utility



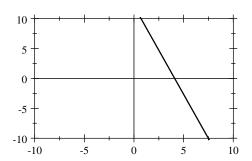
-5



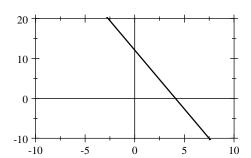




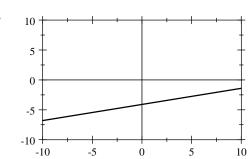
5. a.



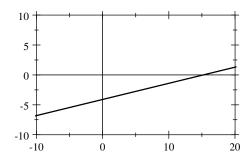
b.



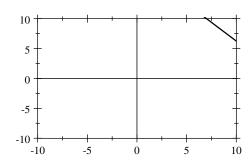
6. a.



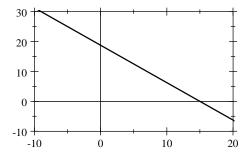
b.



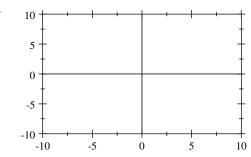
7. a.



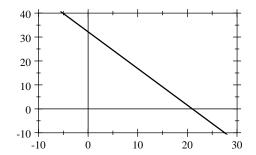
b.



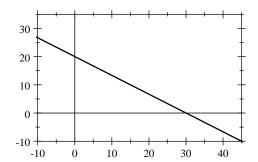
8. a.



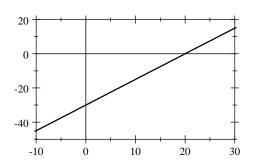
b.



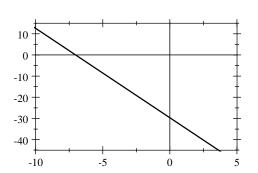
9.



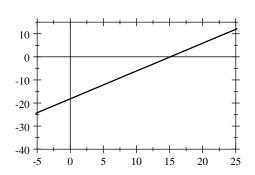
10.



11.

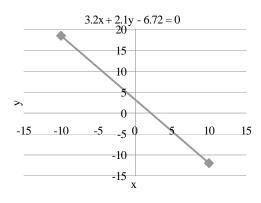


12.

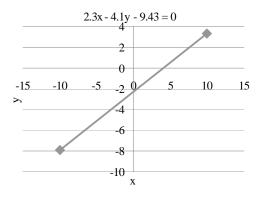


Excel

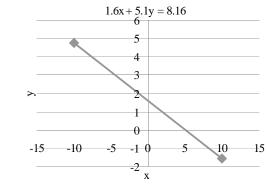
1.



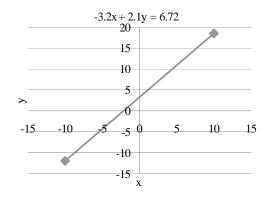
2.



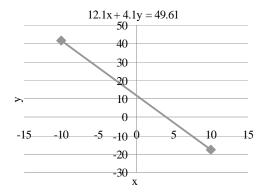
3.



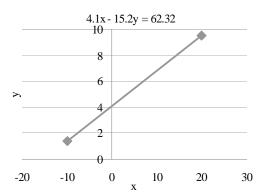
4.



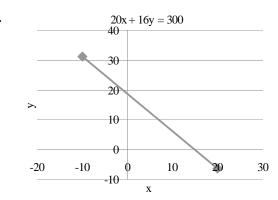
5.



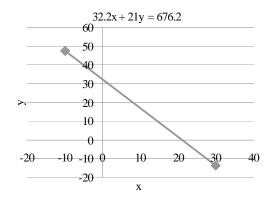
6.



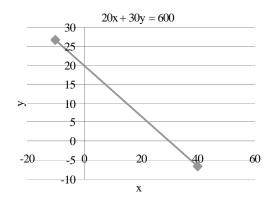
7.



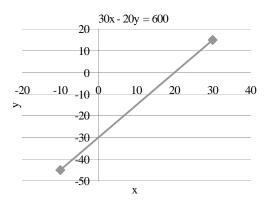
8.



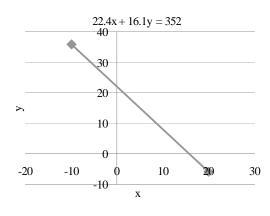
9.



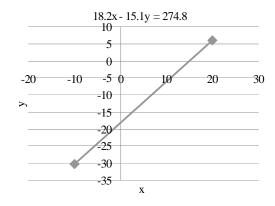
10.



11.



12.



1.3 Linear Functions and Mathematical Models

Concept Questions

page 36

- **1. a.** A function is a rule that associates with each element in a set A exactly one element in a set B.
 - **b.** A linear function is a function of the form f(x) = mx + b, where m and b are constants. For example, f(x) = 2x + 3 is a linear function.
 - **c.** The domain and range of a linear function are both $(-\infty, \infty)$.
 - **d.** The graph of a linear function is a straight line.
- **2.** c(x) = cx + F, R(x) = sx, P(x) = (s c)x F
- 3. Negative, positive
- **4. a.** The initial investment was V(0) = 50,000 + 4000(0) = 50,000, or \$50,000.
 - **b.** The rate of growth is the slope of the line with the given equation, that is, \$4000 per year.

Exercises

page 36

- 1. Yes. Solving for y in terms of x, we find 3y = -2x + 6, or $y = -\frac{2}{3}x + 2$.
- **2.** Yes. Solving for y in terms of x, we find 4y = 2x + 7, or $y = \frac{1}{2}x + \frac{7}{4}$.
- **3.** Yes. Solving for y in terms of x, we find 2y = x + 4, or $y = \frac{1}{2}x + 2$.
- **4.** Yes. Solving for y in terms of x, we have 3y = 2x 8, or $y = \frac{2}{3}x \frac{8}{3}$.
- **5.** Yes. Solving for y in terms of x, we have 4y = 2x + 9, or $y = \frac{1}{2}x + \frac{9}{4}$.
- **6.** Yes. Solving for y in terms of x, we find 6y = 3x + 7, or $y = \frac{1}{2}x + \frac{7}{6}$.
- 7. y is not a linear function of x because of the quadratic term $2x^2$.
- **8.** y is not a linear function of x because of the nonlinear term $3\sqrt{x}$.
- **9.** y is not a linear function of x because of the nonlinear term $-3y^2$.
- 10. y is not a linear function of x because of the nonlinear term \sqrt{y} .
- **11. a.** C(x) = 8x + 40,000, where x is the number of units produced.
 - **b.** R(x) = 12x, where x is the number of units sold.
 - **c.** P(x) = R(x) C(x) = 12x (8x + 40,000) = 4x 40,000.
 - **d.** P(8000) = 4(8000) 40,000 = -8000, or a loss of \$8,000. P(12,000) = 4(12,000) 40,000 = 8000, or a profit of \$8000.
- **12.** a. C(x) = 14x + 100,000.
 - **b.** R(x) = 20x.
 - **c.** P(x) = R(x) C(x) = 20x (14x + 100,000) = 6x 100,000.

d.
$$P(12,000) = 6(12,000) - 100,000 = -28,000$$
, or a loss of \$28,000. $P(20,000) = 6(20,000) - 100,000 = 20,000$, or a profit of \$20,000.

13.
$$f(0) = 2$$
 gives $m(0) + b = 2$, or $b = 2$. Thus, $f(x) = mx + 2$. Next, $f(3) = -1$ gives $m(3) + 2 = -1$, or $m = -1$.

- **14.** The fact that the straight line represented by f(x) = mx + b has slope -1 tells us that m = -1 and so f(x) = -x + b. Next, the condition f(2) = 4 gives f(2) = -1 (2) + b = 4, or b = 6.
- **15.** Let *V* be the book value of the office building after 2008. Since V = 1,000,000 when t = 0, the line passes through (0, 1000000). Similarly, when t = 50, V = 0, so the line passes through (50, 0). Then the slope of the line is given by $m = \frac{0 1,000,000}{50 0} = -20,000$. Using the point-slope form of the equation of a line with the point (0, 1000000), we have V = 1,000,000 = -20,000 (t = 0), or V = -20,000 t + 1,000,000. In 2013, t = 5 and V = -20,000 (5) + 1,000,000 = 900,000, or \$900,000. In 2018, t = 10 and V = -20,000 (10) + 1,000,000 = 800,000, or \$800,000.
- 16. Let V be the book value of the automobile after 5 years. Since V = 24,000 when t = 0, and V = 0 when t = 5, the slope of the line L is $m = \frac{0 24,000}{5 0} = -4800$. Using the point-slope form of an equation of a line with the point (0, 5), we have V 0 = -4800 (t 5), or V = -4800t + 24,000. If t = 3, V = -4800 (3) + 24,000 = 9600. Therefore, the book value of the automobile at the end of three years will be \$9600.
- **17.** The consumption function is given by C(x) = 0.75x + 6. Thus, C(0) = 6, or 6 billion dollars; C(50) = 0.75(50) + 6 = 43.5, or 43.5 billion dollars; and C(100) = 0.75(100) + 6 = 81, or 81 billion dollars.
- **18. a.** T(x) = 0.06x.

b.
$$T(200) = 0.06(200) = 12$$
, or \$12, and $T(5.60) = 0.06(5.60) \approx 0.336$, or approximately \$0.34.

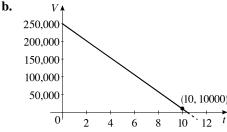
- **19. a.** y = I(x) = 1.033x, where x is the monthly benefit before adjustment and y is the adjusted monthly benefit.
 - **b.** His adjusted monthly benefit is I(1220) = 1.033(1220) = 1260.26, or \$1260.26.
- **20.** C(x) = 8x + 48,000.
 - **b.** R(x) = 14x.

c.
$$P(x) = R(x) - C(x) = 14x - (8x + 48,000) = 6x - 48,000.$$

d.
$$P(4000) = 6(4000) - 48,000 = -24,000$$
, a loss of \$24,000. $P(6000) = 6(6000) - 48,000 = -12,000$, a loss of \$12,000. $P(10,000) = 6(10,000) - 48,000 = 12,000$, a profit of \$12,000.

21. Let the number of tapes produced and sold be x. Then C(x) = 12,100 + 0.60x, R(x) = 1.15x, and P(x) = R(x) - C(x) = 1.15x - (12,100 + 0.60x) = 0.55x - 12,100.

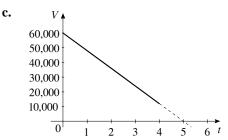
22. a. Let *V* denote the book value of the machine after *t* years. Since V = 250,000 when t = 0 and V = 10,000 when t = 10, the line passes through the points (0, 250000) and (10, 10000). The slope of the line through these points is given by $m = \frac{10,000 - 250,000}{10 - 0} = -\frac{240,000}{10} = -24,000.$



Using the point-slope form of an equation of a line with the

point (10, 10000), we have V - 10,000 = -24,000 (t - 10), or V = -24,000t + 250,000.

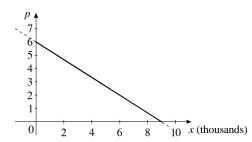
- **c.** In 2014, t = 4 and V = -24,000(4) + 250,000 = 154,000, or \$154,000.
- **d.** The rate of depreciation is given by -m, or \$24,000/yr.
- 23. Let the value of the workcenter system after t years be V. When t = 0, V = 60,000 and when t = 4, V = 12,000.
 - **a.** Since $m = \frac{12,000 60,000}{4} = -\frac{48,000}{4} = -12,000$, the rate of depreciation (-m) is \$12,000/yr



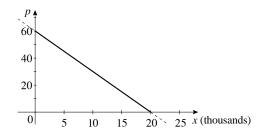
- **b.** Using the point-slope form of the equation of a line with the point (4, 12000), we have V - 12,000 = -12,000 (t - 4), or V = -12,000t + 60,000.
- **d.** When t = 3, V = -12,000(3) + 60,000 = 24,000, or \$24,000.
- **24.** The slope of the line passing through the points (0, C) and (N, S) is $m = \frac{S C}{N 0} = \frac{S C}{N} = -\frac{C S}{N}$. Using the point-slope form of an equation of a line with the point (0, C), we have $V - C = -\frac{C - S}{N}t$, or $V = C - \frac{C - S}{N}t$.
- **25.** The formula given in Exercise 24 is $V = C \frac{C S}{N}t$. When C = 1,000,000, N = 50, and S = 0, we have $V = 1,000,000 - \frac{1,000,000 - 0}{50}t$, or V = 1,000,000 - 20,000t. In 2013, t = 5 and V = 1,000,000 - 20,000 (5) = 900,000, or \$900,000. In 2018, t = 10 and V = 1,000,000 - 20,000 (10) = 800,000, or \$800,000.
- **26.** The formula given in Exercise 24 is $V = C \frac{C S}{N}t$. When C = 24,000, N = 5, and S = 0, we have $V = 24,000 - \frac{24,000 - 0}{5}t = 24,000 - 4800t$. When t = 3, V = 24,000 - 4800 (3) = 9600, or \$9600.
- 27. a. $D(S) = \frac{Sa}{1.7}$. If we think of D as having the form D(S) = mS + b, then $m = \frac{a}{1.7}$, b = 0, and D is a linear
 - **b.** $D(0.4) = \frac{500(0.4)}{1.7} \approx 117.647$, or approximately 117.65 mg.
- **28. a.** $D(t) = \frac{(t+1)}{24}a = \frac{a}{24}t + \frac{a}{24}$. If we think of *D* as having the form D(t) = mt + b, then $m = \frac{a}{24}$, $b = \frac{a}{24}$, and
 - **b.** If a = 500 and t = 4, $D(4) = \frac{4+1}{24}(500) = 104.167$, or approximately 104.2 mg.

- **29. a.** The graph of f passes through the points P_1 (0, 17.5) and P_2 (10, 10.3). Its slope is $\frac{10.3 17.5}{10 0} = -0.72$. An equation of the line is y 17.5 = -0.72 (t 0) or y = -0.72t + 17.5, so the linear function is f(t) = -0.72t + 17.5.
 - **b.** The percentage of high school students who drink and drive at the beginning of 2014 is projected to be f(13) = -0.72(13) + 17.5 = 8.14, or 8.14%.
- **30. a.** The slope of the graph of f is a line with slope -13.2 passing through the point (0, 400), so an equation of the line is y 400 = -13.2(t 0) or y = -13.2t + 400, and the required function is f(t) = -13.2t + 400.
 - **b.** The emissions cap is projected to be f(2) = -13.2(2) + 400 = 373.6, or 373.6 million metric tons of carbon dioxide equivalent.
- **31. a.** The line passing through $P_1(0, 61)$ and $P_2(4, 51)$ has slope $m = \frac{61 51}{0 4} = -2.5$, so its equation is y 61 = -2.5(t 0) or y = -2.5t + 61. Thus, f(t) = -2.5t + 61.
 - **b.** The percentage of middle-income adults in 2021 is projected to be f(t) = -2.5(5) + 61, or 48.5%.
- **32. a.** The graph of f is a line through the points P_1 (0, 0.7) and P_2 (20, 1.2), so it has slope $\frac{1.2 0.7}{20 0} = 0.025$. Its equation is y 0.7 = 0.025 (t 0) or y = 0.025t + 0.7. The required function is thus f(t) = 0.025t + 0.7.
 - **b.** The projected annual rate of growth is the slope of the graph of f, that is, 0.025 billion per year, or 25 million per year.
 - **c.** The projected number of boardings per year in 2022 is f(10) = 0.025(10) + 0.7 = 0.95, or 950 million boardings per year.
- **33. a.** Since the relationship is linear, we can write F = mC + b, where m and b are constants. Using the condition C = 0 when F = 32, we have 32 = b, and so F = mC + 32. Next, using the condition C = 100 when F = 212, we have 212 = 100m + 32, or $m = \frac{9}{5}$. Therefore, $F = \frac{9}{5}C + 32$.
 - **b.** From part a, we have $F = \frac{9}{5}C + 32$. When C = 20, $F = \frac{9}{5}(20) + 32 = 68$, and so the temperature equivalent to 20° C is 68° F.
 - **c.** Solving for *C* in terms of *F*, we find $\frac{9}{5}C = F 32$, or $C = \frac{5}{9}F \frac{160}{9}$. When F = 70, $C = \frac{5}{9}(70) \frac{160}{9} = \frac{190}{9}$, or approximately 21.1° C.
- **34. a.** Since the relationship between T and N is linear, we can write N = mT + b, where m and b are constants. Using the points (70, 120) and (80, 160), we find that the slope of the line joining these points is $\frac{160 120}{80 70} = \frac{40}{10} = 4$.
 - **b.** If T = 70, then N = 120, and this gives 120 = 70(4) + b, or b = -160. Therefore, N = 4T 160. If T = 102, we find N = 4(102) 160 = 248, or 248 chirps per minute.

35. a. 2x + 3p - 18 = 0, so setting x = 0 gives 3p = 18, or p = 6. Next, setting p = 0 gives 2x = 18, or x = 9.

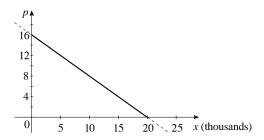


- **b.** If p = 4, then 2x + 3 (4) -18 = 0, 2x = 18 12 = 6, and x = 3. Therefore, the quantity demanded when p = 4 is 3000. (Remember that x is measured in units of a 1000.)
- **37. a.** p = -3x + 60, so when x = 0, p = 60 and when p = 0, -3x = -60, or x = 20.

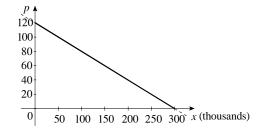


b. When p = 30, 30 = -3x + 60, 3x = 30, and x = 10. Therefore, the quantity demanded when p = 30 is 10,000 units.

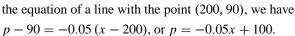
36. a. 5p + 4x - 80 = 0, so setting x = 0 gives p = 16. Next, setting p = 0 gives x = 20.

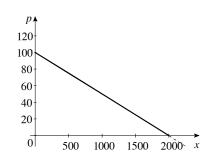


- **b.** 5(10) + 4x 80 = 0, so 4x = 80 50 and x = 7.5, or 7500 units (Remember that x represents the quantity demanded in units of 1000.)
- **38. a.** p = -0.4x + 120, so when x = 0, p = 120, and when p = 0, -0.4x = -120, or x = 300.

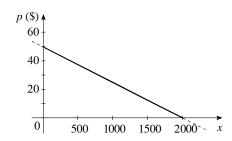


- **b.** When p = 80, 80 = -0.4x + 120, 0.4x = 40, or x = 100. Therefore, the quantity demanded when p = 80 is 100,000.
- 39. When x = 1000, p = 55, and when x = 600, p = 85. Therefore, the graph of the linear demand equation is the straight line passing through the points (1000, 55) and (600, 85). The slope of the line is $\frac{85 55}{600 1000} = -\frac{3}{40}$. Using this slope and the point (1000, 55), we find that the required equation is $p 55 = -\frac{3}{40}(x 1000)$, or $p = -\frac{3}{40}x + 130$. When x = 0, p = 130, and this means that there will be no demand above \$130. When p = 0, p = 1733.33, and this means that 1733 units is the maximum quantity demanded.
- **40.** When x = 200, p = 90, and when x = 1200, p = 40. Therefore, the graph of the linear demand equation is the straight line passing through the points (200, 90) and (1200, 40). The slope is $m = \frac{40 90}{1200 200} = -\frac{50}{1000} = -0.05$. Using the point-slope form of

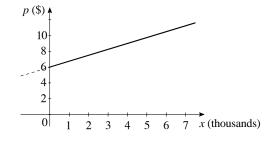




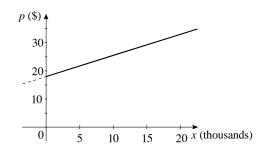
- 41. The demand equation is linear, and we know that the line passes through the points (1000, 9) and (6000, 4). Therefore, the slope of the line is given by $m = \frac{4-9}{6000-1000} = -\frac{5}{5000} = -0.001$. Since the equation of the line has the form p = ax + b, 9 = -0.001 (1000) + b, so b = 10. Therefore, an equation of the line is p = -0.001x + 10. If p = 7.50, we have 7.50 = -0.001x + 10, so 0.001x = 2.50 and x = 2500. Thus, the quantity demanded when the unit price is \$7.50 is 2500 units.
- **42.** p = -0.025x + 50, so when p = 0, x = 2000 and when x = 0, p = 50. The highest price anyone would pay for the watch is \$50 (when x = 0).



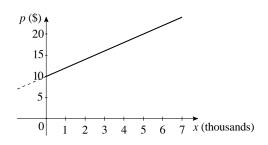
- **43. a.** 3x 4p + 24 = 0. Setting x = 0, we obtain 3(0) 4p + 24 = 0, so -4p = -24 and p = 6. Setting p = 0, we obtain 3x 4(0) + 24 = 0, so 3x = -24 and x = -8
 - **b.** When p = 8, 3x 4(8) + 24 = 0, 3x = 32 24 = 8, and $x = \frac{8}{3}$. Therefore, 2667 units of the commodity would be supplied at a unit price of \$8. (Here again x is measured in units of 1000.)



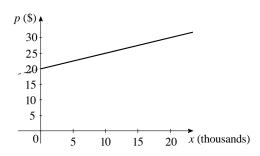
- **44. a.** $\frac{1}{2}x \frac{2}{3}p + 12 = 0$. When p = 0, x = -24, and when x = 0, p = 18.
 - **b.** $\frac{1}{2}x \frac{2}{3}(24) + 12 = 0$, $\frac{1}{2}x = 16 12 = 4$, and x = 8, or 8000 units.



- **45. a.** p = 2x + 10, so when x = 0, p = 10, and when p = 0, x = -5.
 - **b.** If p = 14, then 14 = 2x + 10, so 2x = 4 and x = 2. Therefore, when p = 14 the supplier will make 2000 units of the commodity available.

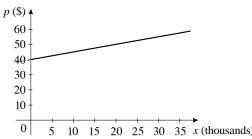


- **46. a.** $p = \frac{1}{2}x + 20$, so when x = 0, p = 20 and when p = 0, $\frac{1}{2}x = -20$ and x = -40.
 - **b.** When p = 28, $28 = \frac{1}{2}x + 20$, so $\frac{1}{2}x = 8$ and x = 16. Therefore, 16,000 units will be supplied at a unit price of \$28.



47. When x = 10,000, p = 45 and when x = 20,000, p = 50. The slope of the line passing through (10000, 45) and (20000, 50) is $m = \frac{50 - 45}{20.000 - 10.000} = \frac{5}{10,000} = 0.0005$, so using the

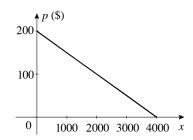
 $m = \frac{50 - 45}{20,000 - 10,000} = \frac{5}{10,000} = 0.0005$, so using the point-slope form of an equation of a line with the point (10000, 45), we have p - 45 = 0.0005 (x - 10,000), p = 0.0005x - 5 + 45, and p = 0.0005x + 40.



If p = 70, then 70 = 0.0005x + 40 and 0.0005x = 30, so $x = \frac{30}{0.0005} = 60,000$. (If x is expressed in units of a thousand, then the equation may be written in the form $p = \frac{1}{2}x + 40$.)

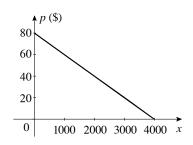
48. When x = 2000, p = 330, and when x = 6000, p = 390. Therefore, the graph of the linear equation passes through (2000, 330) and (6000, 390). The slope of the line is $\frac{390 - 330}{6000 - 2000} = \frac{3}{200}$. Using the point-slope form of an equation of a line with the point (2000, 330), we obtain $p - 330 = \frac{3}{200}(x - 2000)$, or $p = \frac{3}{200}x + 300$, as the required supply equation. When p = 450, we have $450 = \frac{3}{200}x + 300$, $\frac{3}{200}x = 150$ or x = 10,000, and the number of refrigerators marketed at this price is 10,000. When x = 0, p = 300, and the lowest price at which a refrigerator will be marketed is \$300.

49.



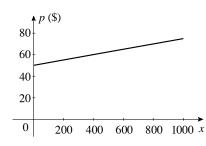
- **b.** The highest price is \$200 per unit.
- **c.** To find the quantity demanded when p = 100, we solve -0.005x + 200 = 100, obtaining $x = \frac{-100}{-0.05} = 2000$, or 2000 units per month.

50.



- **b.** The highest price is \$80 per unit.
- c. We solve the equation -0.02x + 80 = 20, obtaining $x = \frac{-60}{-0.02} = 3000$, or 3000 units per month.

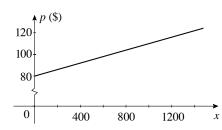
51.



b. The lowest price is \$50 per unit.

c. We solve the equation 0.025x + 50 = 100, obtaining $x = \frac{100 - 50}{0.0025} = 2000$, or 2000 units per month.

52.



b. The lowest price is \$80 per unit.

c. We solve the equation 0.03x + 80 = 110, obtaining $x = \frac{110 - 80}{0.03} = 1000$, or 1000 units per month.

53. False.
$$P(x) = R(x) - C(x) = sx - (cx + F) = (s - c)x - F$$
. Therefore, the firm is making a profit if $P(x) = (s - c)x - F > 0$, or $x > \frac{F}{s - c}$.

54. True.

Technology Exercises

page 43

1. 2.2875

2. 3.0125

3. 2.880952381

4. 0.7875

5. 7.2851648352

6. −26.82928836

7. 2.4680851064

8. 1.24375

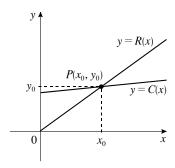
1.4 Intersection of Straight Lines

Concept Questions

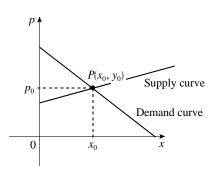
page 49

1. The intersection must lie in the first quadrant because only the parts of the demand and supply curves in the first quadrant are of interest.

2.



3.

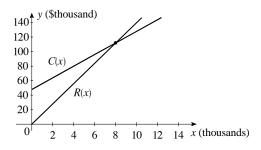


Exercises page 50

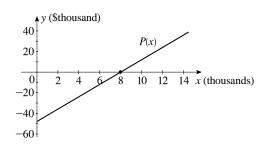
1. We solve the system y = 3x + 4, y = -2x + 14. Substituting the first equation into the second yields 3x + 4 = -2x + 14, 5x = 10, and x = 2. Substituting this value of x into the first equation yields y = 3 (2) + 4, so y = 10. Thus, the point of intersection is (2, 10).

- 2. We solve the system y = -4x 7, -y = 5x + 10. Substituting the first equation into the second yields -(-4x 7) = 5x + 10, 4x + 7 = 5x + 10, and x = -3. Substituting this value of x into the first equation, we obtain y = -4(-3) 7 = 12 7 = 5. Therefore, the point of intersection is (-3, 5).
- 3. We solve the system 2x 3y = 6, 3x + 6y = 16. Solving the first equation for y, we obtain 3y = 2x 6, so $y = \frac{2}{3}x 2$. Substituting this value of y into the second equation, we obtain $3x + 6\left(\frac{2}{3}x 2\right) = 16$, 3x + 4x 12 = 16, 7x = 28, and x = 4. Then $y = \frac{2}{3}(4) 2 = \frac{2}{3}$, so the point of intersection is $\left(4, \frac{2}{3}\right)$.
- **4.** We solve the system 2x + 4y = 11, -5x + 3y = 5. Solving the first equation for x, we find $x = -2y + \frac{11}{2}$. Substituting this value into the second equation of the system, we have $-5\left(-2y + \frac{11}{2}\right) + 3y = 5$, so $10y \frac{55}{2} + 3y = 5$, 20y 55 + 6y = 10, 26y = 65, and $y = \frac{5}{2}$. Substituting this value of y into the first equation, we have $2x + 4\left(\frac{5}{2}\right) = 11$, so 2x = 1 and $x = \frac{1}{2}$. Thus, the point of intersection is $\left(\frac{1}{2}, \frac{5}{2}\right)$.
- 5. We solve the system $y = \frac{1}{4}x 5$, $2x \frac{3}{2}y = 1$. Substituting the value of y given in the first equation into the second equation, we obtain $2x \frac{3}{2}(\frac{1}{4}x 5) = 1$, so $2x \frac{3}{8}x + \frac{15}{2} = 1$, 16x 3x + 60 = 8, 13x = -52, and x = -4. Substituting this value of x into the first equation, we have $y = \frac{1}{4}(-4) 5 = -1 5$, so y = -6. Therefore, the point of intersection is (-4, -6).
- **6.** We solve the system $y = \frac{2}{3}x 4$, x + 3y + 3 = 0. Substituting the first equation into the second equation, we obtain $x + 3\left(\frac{2}{3}x 4\right) + 3 = 0$, so x + 2x 12 + 3 = 0, 3x = 9, and x = 3. Substituting this value of x into the first equation, we have $y = \frac{2}{3}(3) 4 = -2$. Therefore, the point of intersection is (3, -2).
- 7. We solve the equation R(x) = C(x), or 15x = 5x + 10,000, obtaining 10x = 10,000, or x = 1000. Substituting this value of x into the equation R(x) = 15x, we find R(1000) = 15,000. Therefore, the break-even point is (1000, 15000).
- **8.** We solve the equation R(x) = C(x), or 21x = 15x + 12,000, obtaining 6x = 12,000, or x = 2000. Substituting this value of x into the equation R(x) = 21x, we find R(2000) = 42,000. Therefore, the break-even point is (2000, 42000).
- **9.** We solve the equation R(x) = C(x), or 0.4x = 0.2x + 120, obtaining 0.2x = 120, or x = 600. Substituting this value of x into the equation R(x) = 0.4x, we find R(600) = 240. Therefore, the break-even point is (600, 240).
- **10.** We solve the equation R(x) = C(x) or 270x = 150x + 20,000, obtaining 120x = 20,000 or $x = \frac{500}{3} \approx 167$. Substituting this value of x into the equation R(x) = 270x, we find R(167) = 45,090. Therefore, the break-even point is (167, 45090).

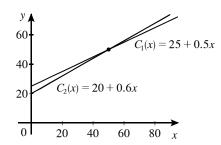
11. a.



c.



- **b.** We solve the equation R(x) = C(x) or 14x = 8x + 48,000, obtaining 6x = 48,000, so x = 8000. Substituting this value of x into the equation R(x) = 14x, we find R(8000) = 14(8000) = 112,000. Therefore, the break-even point is (8000, 112000).
- **d.** P(x) = R(x) C(x) = 14x 8x 48,000 = 6x 48,000. The graph of the profit function crosses the x-axis when P(x) = 0, or 6x = 48,000 and x = 8000. This means that the revenue is equal to the cost when 8000 units are produced and consequently the company breaks even at this point.
- **12. a.** R(x) = 8x and C(x) = 25,000 + 3x, so P(x) = R(x) C(x) = 5x 25,000. The break-even point occurs when P(x) = 0, that is, 5x 25,000 = 0, or x = 5000. Then R(5000) = 40,000, so the break-even point is (5000, 40000).
 - **b.** If the division realizes a 15% profit over the cost of making the income tax apps, then P(x) = 0.15 C(x), so 5x 25,000 = 0.15 (25,000 + 3x), 4.55x = 28,750, and x = 6318.68, or approximately 6319 income tax apps.
- 13. Let x denote the number of units sold. Then, the revenue function R is given by R(x) = 9x. Since the variable cost is 40% of the selling price and the monthly fixed costs are \$50,000, the cost function C is given by C(x) = 0.4(9x) + 50,000 = 3.6x + 50,000. To find the break-even point, we set R(x) = C(x), obtaining 9x = 3.6x + 50,000, 5.4x = 50,000, and $x \approx 9259$, or 9259 units. Substituting this value of x into the equation R(x) = 9x gives R(9259) = 9(9259) = 83,331. Thus, for a break-even operation, the firm should manufacture 9259 bicycle pumps, resulting in a break-even revenue of \$83,331.
- **14. a.** The cost function associated with renting a truck from the Ace Truck Leasing Company is $C_1(x) = 25 + 0.5x$. The cost function associated with renting a truck from the Acme Truck Leasing Company is $C_2(x) = 20 + 0.6x$.
- D.

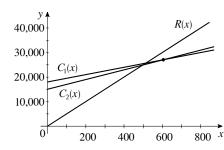


c. The cost of renting a truck from the Ace Truck Leasing Company for one day and driving 30 miles is C_1 (30) = 25 + 0.5 (30) = 40, or \$40.

The cost of renting a truck from the Acme Truck Leasing Company for one day and driving it 30 miles is $C_2(30) = 20 + 0.60(30) = 38$, or \$38. Thus, the customer should rent the truck from Acme Truck Leasing Company. This answer may also be obtained by inspecting the graph of the two functions and noting that the graph of $C_2(x)$ lies below that of $C_1(x)$ for $x \le 50$.

d. C_1 (60) = 25 + 0.5 (60) = 55, or \$55. C_2 (60) = 20 + 0.6 (60) = 56, or \$56. Because C_1 (60) < C_2 (60), the customer should rent the truck from Ace Trucking Company in this case.

- **15. a.** The cost function associated with using machine I is $C_1(x) = 18,000 + 15x$. The cost function associated with using machine II is $C_2(x) = 15,000 + 20x$.
 - **c.** Comparing the cost of producing 450 units on each machine, we find C_1 (450) = 18,000 + 15 (450) = 24,750 or \$24,750 on machine I, and C_2 (450) = 15,000 + 20 (450) = 24,000 or \$24,000 on machine II. Therefore, machine II should be used

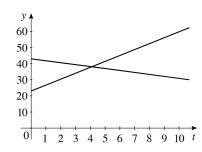


in this case. Next, comparing the costs of producing 550 units on each machine, we find C_1 (550) = 18,000 + 15 (550) = 26,250 or \$26,250 on machine I, and C_2 (550) = 15,000 + 20 (550) = 26,000, or \$26,000 on machine II. Therefore, machine II should be used in this instance. Once again, we compare the cost of producing 650 units on each machine and find that C_1 (650) = 18,000 + 15 (650) = 27,750, or \$27,750 on machine I and C_2 (650) = 15,000 + 20 (650) = 28,000, or \$28,000 on machine II. Therefore, machine I should be used in this case.

b.

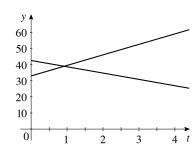
- **d.** We use the equation P(x) = R(x) C(x) and find P(450) = 50(450) 24,000 = -1500, indicating a loss of \$1500 when machine II is used to produce 450 units. Similarly, P(550) = 50(550) 26,000 = 1500, indicating a profit of \$1500 when machine II is used to produce 550 units. Finally, P(650) = 50(650) 27,750 = 4750, for a profit of \$4750 when machine I is used to produce 650 units.
- 16. First, we find the point of intersection of the two straight lines. (This gives the time when the sales of both companies are the same). Substituting the first equation into the second gives 2.3 + 0.4t = 1.2 + 0.6t, so 1.1 = 0.2t and $t = \frac{1.1}{0.2} = 5.5$. From the observation that the sales of Cambridge Pharmacy are increasing at a faster rate than that of the Crimson Pharmacy (its trend line has the greater slope), we conclude that the sales of the Cambridge Pharmacy will surpass the annual sales of the Crimson Pharmacy in $5\frac{1}{2}$ years.
- 17. We solve the two equations simultaneously, obtaining 18t + 13.4 = -12t + 88, 30t = 74.6, and $t \approx 2.486$, or approximately 2.5 years. So shipments of LCDs will first overtake shipments of CRTs just before mid-2003.
- **18. a.** The number of digital cameras sold in 2001 is given by f(0) = 3.05(0) + 6.85 = 6.85, or 6.85 million. The number of film cameras sold in 2001 is given by g(0) = -1.85(0) + 16.58, or 16.58 million. Therefore, more film cameras than digital cameras were sold in 2001.
 - **b.** The sales are equal when 3.05t + 6.85 = -1.85t + 16.58, 4.9t = 9.73, or $t = \frac{9.73}{4.9} = 1.986$, approximately 2 years. Therefore, digital camera sales surpassed film camera sales near the end of 2003.

19. a.



b. We solve the two equations simultaneously, obtaining $\frac{11}{3}t + 23 = -\frac{11}{9}t + 43$, $\frac{44}{9}t = 20$, and t = 4.09. Thus, electronic transactions first exceeded check transactions in early 2005.

20. a.



- **b.** 6.5t + 33 = -3.9t + 42.5, 10.4t = 9.5, $t \approx 0.91$, and so $f(0.91) = g(0.91) \approx 38.9$. The number of U.S. broadband Internet households was the same as the number of dial-up Internet households (39 million each) around November of 2004. Since then, the former has exceeded the latter.
- **21.** We solve the system 4x + 3p = 59, 5x 6p = -14. Solving the first equation for p, we find $p = -\frac{4}{3}x + \frac{59}{3}$. Substituting this value of p into the second equation, we have $5x 6\left(-\frac{4}{3}x + \frac{59}{3}\right) = -14$, 5x + 8x 118 = -14, 13x = 104, and x = 8. Substituting this value of x into the equation $p = -\frac{4}{3}x + \frac{59}{3}$, we have $p = -\frac{4}{3}(8) + \frac{59}{3} = \frac{27}{3} = 9$. Thus, the equilibrium quantity is 8000 units and the equilibrium price is \$9.
- 22. We solve the system 2x + 7p = 56, 3x 11p = -45. Solving the first equation for x, we obtain 2x = -7p + 56, or $x = -\frac{7}{2}p + 28$. Substituting this value of x into the second equation, we obtain $3\left(-\frac{7}{2}p + 28\right) 11p = -45$, $-\frac{21}{2}p + 84 11p = -45$, -43p = -258, and p = 6. Then $x = -\frac{7}{2}(6) + 28 = -21 + 28 = 7$. Therefore, the equilibrium quantity is 7000 units and the equilibrium price is \$6.
- **23.** We solve the system p = -2x + 22, p = 3x + 12. Substituting the first equation into the second, we find -2x + 22 = 3x + 12, so 5x = 10 and x = 2. Substituting this value of x into the first equation, we obtain p = -2(2) + 22 = 18. Thus, the equilibrium quantity is 2000 units and the equilibrium price is \$18.
- **24.** We solve the system p = -0.3x + 6, p = 0.15x + 1.5. Equating the right-hand sides, we have -0.3x + 6 = 0.15x + 1.5, so -0.45x = -4.5, or x = 10. Substituting this value of x into the first equation gives p = -0.3(10) + 6 and p = 3. Thus, the equilibrium quantity is 10,000 units and the equilibrium price is \$3.
- 25. Let x denote the number of DVD players produced per week, and p denote the price of each DVD player.
 - **a.** The slope of the demand curve is given by $\frac{\Delta p}{\Delta x} = -\frac{20}{250} = -\frac{2}{25}$. Using the point-slope form of the equation of a line with the point (3000, 485), we have $p 485 = -\frac{2}{25}(x 3000)$, so $p = -\frac{2}{25}x + 240 + 485$ or p = -0.08x + 725.
 - **b.** From the given information, we know that the graph of the supply equation passes through the points (0, 300) and (2500, 525). Therefore, the slope of the supply curve is $m = \frac{525 300}{2500 0} = \frac{225}{2500} = 0.09$. Using the point-slope form of the equation of a line with the point (0, 300), we find that p 300 = 0.09x, so p = 0.09x + 300.

- **c.** Equating the supply and demand equations, we have -0.08x + 725 = 0.09x + 300, so 0.17x = 425 and x = 2500. Then p = -0.08(2500) + 725 = 525. We conclude that the equilibrium quantity is 2500 units and the equilibrium price is \$525.
- **26.** We solve the system x + 4p = 800, x 20p = -1000. Solving the first equation for x, we obtain x = -4p + 800. Substituting this value of x into the second equation, we obtain -4p + 800 20p = -1000, -24p = -1800, and p = 75. Substituting this value of p into the first equation, we obtain x + 4(75) = 800, or x = 500. Thus, the equilibrium quantity is 500 and the equilibrium price is \$75.
- 27. We solve the system 3x + p = 1500, 2x 3p = -1200. Solving the first equation for p, we obtain p = 1500 3x. Substituting this value of p into the second equation, we obtain 2x 3(1500 3x) = -1200, so 11x = 3300 and x = 300. Next, p = 1500 3(300) = 600. Thus, the equilibrium quantity is 300 and the equilibrium price is \$600.
- **28.** Let x denote the number of espresso makers to be produced per month and p the unit price of the espresso makers.
 - **a.** The slope of the demand curve is given by $\frac{\Delta p}{\Delta x} = \frac{110 140}{1000 250} = -\frac{1}{25}$. Using the point-slope form of the equation of a line with the point (250, 140), we have $p 140 = -\frac{1}{25}(x 250)$, so $p = -\frac{1}{25}x + 10 + 140 = -\frac{1}{25}x + 150$.
 - **b.** The slope of the supply curve is given by $\frac{\Delta p}{\Delta x} = \frac{80-60}{2250-750} = \frac{20}{1500} = \frac{1}{75}$. Using the point-slope form of the equation of a line with the point (750, 60), we have $p-60=\frac{1}{75}(x-750)$, so $p=\frac{1}{75}x-10+60$ and $p=\frac{1}{75}x+50$.
 - c. Equating the right-hand sides of the demand equation and the supply equation, we have $-\frac{1}{25}x + 150 = \frac{1}{75}x + 50$, so $-\frac{4}{75}x = -100$ and x = 1875. Next, $p = \frac{1}{75}(1875) + 50 = 75$. Thus, the equilibrium quantity is 1875 espresso makers and the equilibrium price is \$75.
- **29.** We solve the system of equations p = 0.05x + 200, p = 0.025x + 50, obtaining 0.025x + 50 = -0.05x + 200, 0.075x = 150, and so x = 2000. Thus, p = -0.05(2000) + 200 = 100, and so the equilibrium quantity is 2000 per month and the equilibrium price is \$100 per unit.
- **30.** We solve the system of equations p = -0.02x + 80, p = 0.03x + 20, obtaining 0.03x + 20 = -0.02x + 80, 0.05x = 60, and so x = 1200. Thus, p = 0.03(1200) + 20 = 56, and so the equilibrium quantity is 1200 per month and the equilibrium price is \$56 per unit.
- **31. a.** We solve the system of equations p = cx + d, p = ax + b. Substituting the first into the second gives cx + d = ax + b, so (c a)x = b d or $x = \frac{b d}{c a}$. Since a < 0 and c > 0, and b > d > 0, and $c a \ne 0$, c = a is well-defined. Substituting this value of c = a into the second equation, we obtain $c = a\left(\frac{b d}{c a}\right) + b = \frac{ab ad + bc ab}{c a} = \frac{bc ad}{c a}$ (1). Therefore, the equilibrium quantity is $\frac{b d}{c a}$ and the equilibrium price is $\frac{bc ad}{c a}$.
 - **b.** If *c* is increased, the denominator in the expression for *x* increases and so *x* gets smaller. At the same time, the first term in equation (1) for *p* decreases (because *a* is negative) and so *p* gets larger. This analysis shows that if the unit price for producing the product is increased then the equilibrium quantity decreases while the equilibrium price increases.

- **c.** If *b* is decreased, the numerator of the expression for *x* decreases while the denominator stays the same. Therefore *x* decreases. The expression for *p* also shows that *p* decreases. This analysis shows that if the (theoretical) upper bound for the unit price of a commodity is lowered, then both the equilibrium quantity and the equilibrium price drop.
- 32. The break-even quantity is found by solving the equation C(x) = R(x), or cx + F = sx; that is, $x = \frac{F}{s c}$ ($s \neq c$). Substituting this value of x into R(x) = sx gives the break-even revenue as $R(x) = s\left(\frac{F}{s c}\right) = \frac{sF}{s c}$. Our analysis shows that for a break-even operation, the break-even quantity must be equal to the ratio of the fixed cost times the unit selling price and the difference between the unit selling price and unit cost of production.
- **33.** True. P(x) = R(x) C(x) = sx (cx + F) = (s c)x F. Therefore, the firm is making a profit if P(x) = (s c)x F > 0; that is, if $x > \frac{F}{s c}$ $(s \ne c)$.
- **34.** True. In the typical linear demand curve, p drops as x increases, that is, the straight line has negative slope.
- **35.** Solving the two equations simultaneously to find the point(s) of intersection of L_1 and L_2 , we obtain $m_1x + b_1 = m_2x + b_2$, so $(m_1 m_2)x = b_2 b_1$ (1).
 - **a.** If $m_1 = m_2$ and $b_2 \neq b_1$, then there is no solution for (1) and in this case L_1 and L_2 do not intersect.
 - **b.** If $m_1 \neq m_2$, then (1) can be solved (uniquely) for x, and this shows that L_1 and L_2 intersect at precisely one point.
 - **c.** If $m_1 = m_2$ and $b_1 = b_2$, then (1) is satisfied for all values of x, and this shows that L_1 and L_2 intersect at infinitely many points.
- **36. a.** Rewrite the equations in the form $y = -\frac{a_1}{b_1}x + \frac{c_1}{b_1}$ and $y = -\frac{a_2}{b_2}x + \frac{c_2}{b_2}$, and think of these equations as the equations of the lines L_1 and L_2 , respectively. Using the results of Exercise 33, we see that the system has no solution if and only if $-\frac{a_1}{b_1} = -\frac{a_2}{b_2}$, or $a_1b_2 a_2b_1 = 0$, and $\frac{c_1}{b_1} \neq \frac{c_2}{b_2}$.
 - **b.** The system has a unique solution if and only if $a_1b_2 a_2b_1 \neq 0$.

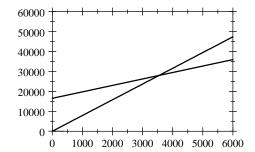
page 54

c. The system has a infinitely many solutions if and only if $a_1b_2 - a_2b_1 = 0$ and $\frac{c_1}{b_1} = \frac{c_2}{b_2}$, or $c_1b_2 - b_1c_2 = 0$.

Technology Exercises

6.
$$(-1.5125, -3.5248)$$

7. a.

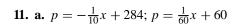


c. The *x*-intercept is approximately 3548.

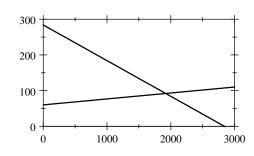
9. a.
$$C_1(x) = 34 + 0.18x$$
 and $C_2(x) = 28 + 0.22x$.

- **d.** If the distance driven is less than or equal to 150 mi, rent from Acme Truck Leasing; if the distance driven is more than 150 mi, rent from Ace Truck Leasing.
- **10. a.** Randolph Bank: $D_1(t) = 20.384 + 1.019t$; Madison Bank: $D_2(t) = 18.521 + 1.482t$.

c. Yes; 4 years from now.



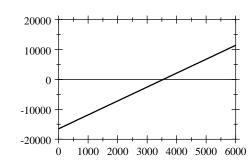
b.



The graphs intersect at roughly (1920, 92).

c. 1920/wk; \$92/radio.

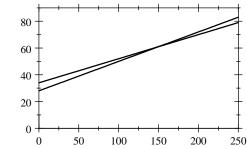
b.



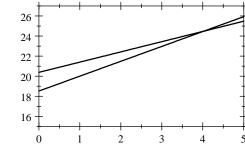
From the graph, we see that the break-even point is approximately (3548, 27997)

b. 3438 units

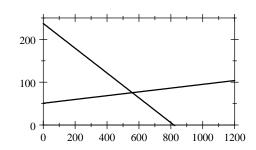
b.



b.



12. a.



b. 558 units; \$75.51

1.5 The Method of Least Squares

Concept Questions

page 60

- **1. a.** A scatter diagram is a graph showing the data points that describe the relationship between the two variables *x* and *y*.
 - **b.** The least squares line is the straight line that best fits a set of data points when the points are scattered about a straight line.
- **2.** See page 55 of the text.

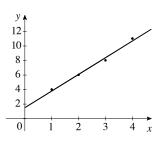
Exercises

page 60

1. a. We first summarize the data.

	х	у	x^2	хy
	1	4	1	4
	2	6	4	12
	3	8	9	24
	4	11	16	44
Sum	10	29	30	84

b.

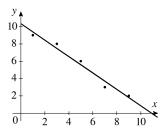


The normal equations are 4b + 10m = 29 and 10b + 30m = 84. Solving this system of equations, we obtain m = 2.3 and b = 1.5, so an equation is y = 2.3x + 1.5.

2. a. We first summarize the data.

	х	у	x^2	xy
	1	9	1	9
	3	8	9	24
	5	6	25	30
	7	3	49	21
	9	2	81	18
Sum	25	28	165	102

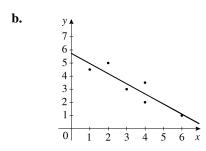
b.



The normal equations are 165m + 25b = 102 and 25m + 5b = 28. Solving, we find m = -0.95 and b = 10.35, so the required equation is y = -0.95x + 10.35.

3. a. We first summarize the data.

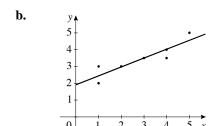
	х	у	x^2	xy
	1	4.5	1	4.5
	2	5	4	10
	3	3	9	9
	4	2	16	8
	4	3.5	16	14
	6	1	36	6
Sum	20	19	82	51.5



The normal equations are 6b + 20m = 19 and 20b + 82m = 51.5. The solutions are $m \approx -0.7717$ and $b \approx 5.7391$, so the required equation is y = -0.772x + 5.739.

4. a. We first summarize the data:

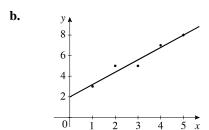
	х	у	x^2	xy
	1	2	1	2
	1	3	1	3
	2	3	4	6
	3	3.5	9	10.5
	4	3.5	16	14
	4	4	16	16
	5	5	25	25
Sum	20	24	72	76.5



The normal equations are 72m + 20b = 76.5 and 20m + 7b = 24. Solving, we find m = 0.53 and b = 1.91. The required equation is y = 0.53x + 1.91.

5. a. We first summarize the data:

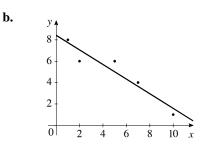
	х	у	x^2	хy
	1	3	1	3
	2	5	4	10
	3	5	9	15
	4	7	16	28
	5	8	25	40
Sum	15	28	55	96



The normal equations are 55m + 15b = 96 and 15m + 5b = 28. Solving, we find m = 1.2 and b = 2, so the required equation is y = 1.2x + 2.

6. a. We first summarize the data:

	х	у	x^2	xy
	1	8	1	8
	2	6	4	12
	5	6	25	30
	7	4	49	28
	10	1	100	10
Sum	25	25	179	88



The normal equations are 5b + 25m = 25 and 25b + 179m = 88. The solutions are m = -0.68519 and b = 8.4259, so the required equation is y = -0.685x + 8.426.

7. a. We first summarize the data:

	х	у	x^2	xy
	4	0.5	16	2
	4.5	0.6	20.25	2.7
	5	0.8	25	4
	5.5	0.9	30.25	4.95
	6	1.2	36	7.2
Sum	25	4	127.5	20.85

The normal equations are 5b + 25m = 4 and 25b + 127.5m = 20.85. The solutions are m = 0.34 and b = -0.9, so the required equation is y = 0.34x - 0.9.

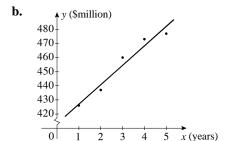
b.y ('000)

c. If x = 6.4, then y = 0.34 (6.4) -0.9 = 1.276, and so 1276 completed applications can be expected.

8. a. We first summarize the data:

	х	у	x^2	xy
	1	426	1	426
	2	437	4	874
	3	460	9	1380
	4	473	16	1892
	5	477	25	2385
Sum	15	2273	55	6957

The normal equations are 55m + 15b = 6957 and 15m + 5b = 2273. Solving, we find m = 13.8 and b = 413.2, so the required equation is y = 13.8x + 413.2.



c. When x = 6, y = 13.8 (6) + 413.2 = 496, so the predicted net sales for the upcoming year are \$496 million.

9. a. We first summarize the data:

х	у	x^2	xy
1	436	1	436
2	438	4	876
3	428	9	1284
4	430	16	1720
5	426	25	2138
15	2158	55	6446
	1 2 3 4 5	1 436 2 438 3 428 4 430 5 426	1 436 1 2 438 4 3 428 9 4 430 16 5 426 25

The normal equations are 5b + 15m = 2158 and 15b + 55m = 6446. Solving this system, we find m = -2.8 and b = 440. Thus, the equation of the least-squares line is y = -2.8x + 440.

10. a. We first summarize the data:

	x	у	x^2	xy
	1	2.1	1	2.1
	2	2.4	4	4.8
	3	2.7	9	8.1
Sum	6	7.2	14	15.0

The normal equations are 3b + 6m = 7.2 and 6b + 14m = 15. Solving the system, we find m = 0.3 and b = 1.8. Thus, the equation of the least-squares line is y = 0.3x + 1.8.

11. a.

	х	у	x^2	xy
	0	154.5	0	0
	1	381.8	1	381.8
	2	654.5	4	1309
	3	845	9	2535
Sum	6	2035.8	14	4225.8

12. a.

	х	y	x^2	xy
	0	25.3	0	0
	1	33.4	1	33.4
	2	39.5	4	79
	3	50	9	150
	4	59.6	16	238.4
Sum	10	207.8	30	500.8

b. y
440
435
430
425
420
415
0 1 2 3 4 5 x (years)

c. Two years from now, the average SAT verbal score in that area will be y = -2.8 (7) + 440 = 420.4, or approximately 420.

b. The amount of money that Hollywood is projected to spend in 2015 is approximately 0.3(5) + 1.8 = 3.3, or \$3.3 billion.

The normal equations are 4b + 6m = 2035.8 and 6b + 14m = 4225.8. The solutions are m = 234.42 and b = 157.32, so the required equation is y = 234.4x + 157.3.

b. The projected number of Facebook users is f(7) = 234.4(7) + 157.3 = 1798.1, or approximately 1798.1 million.

The normal equations are 5b + 10m = 207.8 and 10b + 30m = 500.8. The solutions are m = 8.52 and b = 24.52, so the required equation is y = 8.52x + 24.52.

b. The average rate of growth of the number of e-book readers between 2011 and 2015 is projected to be approximately 8.52 million per year.

х	у	x^2	xy
1	20	1	20
2	24	4	48
3	26	9	78
4	28	16	112
5	32	25	160
15	130	55	418
	1 2 3 4 5	1 20 2 24 3 26 4 28 5 32	1 20 1 2 24 4 3 26 9 4 28 16 5 32 25

The normal equations are 5b + 15m = 130 and 15b + 55m = 418. The solutions are m = 2.8 and b = 17.6, and so an equation of the line is y = 2.8x + 17.6.

b. When x = 8, y = 2.8 (8) + 17.6 = 40. Hence, the state subsidy is expected to be \$40 million for the eighth year.

14. a.

	х	y	x^2	xy
	0	26.2	0	0
	1	26.8	1	26.8
	2	27.5	4	55.0
	3	28.3	9	84.9
	4	28.7	16	114.8
Sum	10	137.5	30	281.5

The normal equations are 5b + 10m = 137.5 and 10b + 30m = 281.5. Solving this system, we find m = 0.65 and b = 26.2. Thus, an equation of the least-squares line is y = 0.65x + 26.2.

b. The percentage of the population enrolled in college in 2014 is projected to be 0.65(7) + 26.2 = 30.75, or 30.75 million.

15. a.

	х	у	x^2	xy
	1	26.1	1	26.1
	2	27.2	4	54.4
	3	28.9	9	86.7
	4	31.1	16	124.4
	5	32.6	25	163.0
Sum	15	145.9	55	454.6

The normal equations are 5b + 15m = 145.9 and 15b + 55m = 454.6. Solving this system, we find m = 1.69 and b = 24.11. Thus, the required equation is y = f(x) = 1.69x + 24.11.

b. The predicted global sales for 2014 are given by f(8) = 1.69(8) + 24.11 = 37.63, or 37.6 billion.

16. a.

	х	у	x^2	xy
	0	34.4	0	0
	1	34.1	1	34.1
	2	33.4	4	66.8
	3	33.1	9	99.3
	4	32.7	16	130.8
Sum	10	167.7	30	331.0

The normal equations are 5b + 10m = 167.7 and 10b + 30m = 331. Solving this system, we find m = -0.44 and b = 34.42. Thus, an equation of the least-squares line is y = -0.44x + 34.42.

b. The percentage of households in which someone is under 18 years old in 2013 is projected to be -0.44(6) + 34.42 = 31.78, or 31.78%.

17.

	х	у	x^2	xy
	0	82.0	0	0
	1	84.7	1	84.7
	2	86.8	4	173.6
	3	89.7	9	269.1
	4	91.8	16	367.2
Sum	10	435	30	894.6

The normal equations are 5b + 10m = 435 and 10b + 30m = 894.6. The solutions are m = 2.46 and b = 82.08, so the required equation is y = 2.46x + 82.1.

b. The estimated number of credit union members in 2013 is f(5) = 2.46(5) + 82.1 = 94.4, or approximately 94.4 million.

18. a.

		х	у	x^2	xy
		1	95.9	1	95.9
		2	91.7	4	183.4
		3	83.8	9	251.4
		4	78.2	16	312.8
		5	73.5	25	367.5
- 5	Sum	15	423.1	55	1211.0

The normal equations are 5b + 15m = 423.1 and 15b + 55m = 1211. Solving this system, we find $m \approx -5.83$ and $b \approx 102.11$. Thus, an equation of the least-squares line is y = -5.83x + 102.11.

b. The volume of first-class mail in 2014 is projected to be -5.83(8) + 102.11 = 55.47, or approximately 55.47 billion pieces.

19. a.

	x	у	x^2	xy
	0	29.4	0	0
	1	32.2	1	32.2
	2	34.8	4	69.6
	3	37.7	9	113.1
	4	40.4	16	161.6
Sum	10	174.5	30	376.5

The normal equations are 5b + 10m = 174.5 and 10b + 30m = 376.5. The solutions are m = 2.75 and b = 29.4, so y = 2.75x + 29.4.

b. The average rate of growth of the number of subscribers from 2006 through 2010 was 2.75 million per year.

20. a.

	х	у	x^2	xy
	0	2.0	0	0
	1	3.1	1	3.1
	2	4.5	4	9.0
	3	6.3	9	18.9
	4	7.8	16	31.2
	5	9.3	25	46.5
Sum	15	33.0	55	108.7

The normal equations are 6b + 15m = 33 and 15b + 55m = 108.7. Solving this system, we find $m \approx 1.50$ and $b \approx 1.76$, so an equation of the least-squares line is y = 1.5x + 1.76.

b. The rate of growth of video advertising spending between 2011 and 2016 is approximated by the slope of the least-squares line, that is \$1.5 billion/yr.

21. a.

	х	у	x^2	xy
	0	6.4	0	0
	1	6.8	1	6.8
	2	7.1	4	14.2
	3	7.4	9	22.2
	4	7.6	16	30.4
Sum	10	35.3	30	73.6

The normal equations are 5b + 10m = 35.3 and 10b + 30m = 73.6. The solutions are m = 0.3 and b = 6.46, so the required equation is y = 0.3x + 6.46.

b. The rate of change is given by the slope of the least-squares line, that is, approximately \$0.3 billion/yr.

22. a.

	х	y	x^2	xy
	0	12.9	0	0
	1	13.9	1	13.9
	2	14.65	4	29.3
	3	15.25	9	45.75
	4	15.85	16	63.4
Sum	10	72.55	30	152.35

The normal equations are 5b + 10m = 72.55 and 10b + 30m = 152.35. The solutions are $m \approx 0.725$ and $b \approx 13.06$, so the required equation is y = 0.725x + 13.06.

b. y = 0.725(5) + 13.06 = 16.685, or approximately \$16.685 million.

- **23. a.** We summarize the data at right. The normal equations are 6b + 39m = 195.5 and 39b + 271 = 1309. The solutions are b = 18.38 and m = 2.19, so the required least-squares line is given by y = 2.19x + 18.38.
 - **b.** The average rate of increase is given by the slope of the least-squares line, namely \$2.19 billion/yr.
 - **c.** The revenue from overdraft fees in 2011 is y = 2.19(11) + 18.38 = 42.47, or approximately \$42.47 billion.

	х	у	x^2	xy
	4	27.5	16	110
	5	29	25	145
	6	31	36	186
	7	34	49	238
	8	36	64	288
	9	38	81	342
Sum	39	195.5	271	1309

24. a.

	х	у	x^2	xy
	0	15.9	0	0
	10	16.8	100	168
	20	17.6	400	352
	30	18.5	900	555
	40	19.3	1600	772
	50	20.3	2500	1015
Sum	150	108.4	5500	2862

The normal equations are 6b + 150m = 108.4 and 150b + 5500m = 2862. The solutions are b = 15.90 and m = 0.09, so y = 0.09x + 15.9.

- **b.** The life expectancy at 65 of a male in 2040 is y = 0.09 (40) + 15.9 = 19.5, or 19.5 years.
- **c.** The life expectancy at 65 of a male in 2030 is y = 0.09 (30) + 15.9 = 18.6, or 18.6 years.

~=	
/	9

	х	у	x^2	xy
	0	60	0	0
	2	74	4	148
	4	90	16	360
	6	106	36	636
	8	118	64	944
	10	128	100	1280
	12	150	144	1800
Sum	42	726	364	5168

The normal equations are 7b + 42m = 726 and 42b + 364m = 5168. The solutions are $m \approx 7.25$ and $b \approx 60.21$, so the required equation is y = 7.25x + 60.21.

- **b.** y = 7.25(11) + 60.21 = 139.96, or \$139.96 billion.
- **c.** \$7.25 billion/yr.

26. a.

	t	у	t^2	ty
	0	1.38	0	0
	1	1.44	1	1.44
	2	1.49	4	2.98
	3	1.56	9	4.68
	4	1.61	16	6.44
	5	1.67	25	8.35
	6	1.74	36	10.44
	7	1.78	49	12.46
Sum	28	12.67	140	46.79

The normal equations are 8b + 28m = 12.67 and 28b + 140 = 46.79. The solutions are $m \approx 0.058$ and $b \approx 138$, so the required equation is y = 0.058t + 138.

- **b.** The rate of change is given by the slope of the least-squares line, that is, approximately \$0.058 trillion/yr, or \$58 billion/yr.
- **c.** y = 0.058(10) + 1.38 = 1.96, or \$1.96 trillion.
- **27.** False. See Example 1 on page 56 of the text.
- **28.** True. The error involves the sum of the squares of the form $[f(x_i) y_i]^2$, where f is the least-squares function and y_i is a data point. Thus, the error is zero if and only if $f(x_i) = y_i$ for each $1 \le i \le n$.

b. \$22.3 billion/yr

b. \$0.305 billion/yr

- **29.** True.
- **30.** True.

Technology Exercises page 67

1.
$$y = 2.3596x + 3.8639$$

3.
$$y = -1.1948x + 3.5525$$

5. a.
$$22.3x + 143.5$$

5. a.
$$22.3x + 143.5$$

6. a.
$$0.305x + 0.19$$

7. a.
$$y = 1.5857t + 6.6857$$
 b. \$19.4 billion

9. a.
$$y = 1.751x + 7.9143$$
 b. \$22 billion

8. a.
$$y = 5.5x + 15.7$$

2. y = 1.4068x - 2.1241

4. y = -2.07715x + 5.23847

c. \$366.5 billion

c. \$3.24 billion

10. a.
$$y = 46.6x + 495$$

CHAPTER 1 Concept Review Questions page 68

1. ordered, abscissa (*x*-coordinate), ordinate (*y*-coordinate)

2. a. *x*-, *y*-

b. third

3. $\sqrt{(c-a)^2 + (d-b)^2}$

4. $(x-a)^2 + (y-b)^2 = r^2$

5. **a.** $\frac{y_2 - y_1}{x_2 - x_1}$

b. undefined

c. zero

d. positive

6. $m_1 = m_2, m_1 = -\frac{1}{m_2}$

7. a. $y - y_1 = m(x - x_1)$, point-slope

b. y = mx + b; slope-intercept

8. a. Ax + By + C = 0, where A and B are not both zero

b. -a/b

9. mx + b

10. a. price, demanded, demand

b. price, supplied, supply

11. break-even

12. demand, supply

CHAPTER 1 Review Exercises page 69

- 1. The distance is $d = \sqrt{(6-2)^2 + (4-1)^2} = \sqrt{4^2 + 3^2} = \sqrt{25} = 5$.
- **2.** The distance is $d = \sqrt{(2-6)^2 + (6-9)^2} = \sqrt{(-4)^2 + (-3)^2} = \sqrt{25} = 5$.
- **3.** The distance is $d = \sqrt{[1 (-2)]^2 + [-7 (-3)]^2} = \sqrt{3^2 + (-4)^2} = \sqrt{9 + 16} = \sqrt{25} = 5$.
- **4.** The distance is $d = \sqrt{\left(-\frac{1}{2} \frac{1}{2}\right)^2 + \left(2\sqrt{3} \sqrt{3}\right)^2} = \sqrt{1+3} = \sqrt{4} = 2$.
- 5. Substituting x = -1 and $y = -\frac{5}{4}$ into the left-hand side of the equation gives $6(-1) 8\left(-\frac{5}{4}\right) 16 = -12$. The equation is not satisfied, and so we conclude that the point $\left(-1, -\frac{5}{4}\right)$ does not lie on the line 6x 8y 16 = 0.
- **6.** An equation is x = -2.
- 7. An equation is y = 4.
- **8.** The slope of *L* is $m = \frac{\frac{7}{2} 4}{3 (-2)} = \frac{\frac{7-8}{2}}{5} = -\frac{1}{10}$ and an equation of *L* is $y 4 = -\frac{1}{10}[x (-2)] = -\frac{1}{10}x \frac{1}{5}$, or $y = -\frac{1}{10}x + \frac{19}{5}$. The general form of this equation is x + 10y 38 = 0.